

NORTH SOUND BEHAVIORAL HEALTH ADMINISTRATIVE SERVICES ORGANIZATION

BOARD OF DIRECTORS VIRTUAL MEETING AGENDA

North Sound Behavioral Health Administrative Services Organization (ASO) staff present:

September 9, 2021

Board of Directors Members present:

10. Report from the Governance Operations Committee-Chair

Report from the Finance Officer-Joe Valentine and Darrell HeinerAttachment

All matters listed with the Consent Agenda have been distributed to each Member for reading and study, are considered to be routine, and will be enacted by one action of the Executive Committee with no separate discussion. If separate discussion is desired, the item may be removed from the Consent Agenda and placed on the Regular Agenda by request of a Member.

Ombuds Presentation: Lizeth Vizcaino-Sandoval

To review and approve the North Sound Behavioral Health Administrative Services Organization claims paid from August 1st, 2021, through August 31st, 2021, in the amount of \$861,362.87.
Payroll for the month of August in the amount of \$152,667.28 and associated employer benefits in the amount of \$56,011.19.

11. Action Items

For Board Approval

Summary:

Lifeline Connection is the provider for Peer Pathfinder services in Skagit and Whatcom counties. This amendment is passing through the funding of \$12,727 and requirement for a new deliverable due August 1, 2022. This contract includes the HARPS program as a companion to the Peer Pathfinder program.

Motion #21-42

NS BH-ASO-Lifeline Connections-MHBG-20 Amendment 2 for the provision of additional funding and the requirement of a new deliverable due August 1, 2022. The contract term is November 1, 2020, through June 30, 2022, with an automatic one-year renewal on July 1, 2022, based on continued compliance with the terms of the contract.

For Ratification

Summary:

Health Care Authority (HCA) is amending the Peer Pathfinder Contract with the ASO to include funding of \$12,727 for a new deliverable in the payment and performance chart, the deliverable is due on August 1, 2022. The amendment extends the contract for a new end date of August 1, 2022.

Motion #21-43

 HCA-NS BH-ASO-K4864-Amendment 1 for the provision of funding for a new deliverable and extending the end date from September 30, 2021, to August 1, 2022.

- - COVID Block Grant Plan- Joe Valentine

13. Adjourn

Next meeting: October 14th, 2021

BOARD OF DIRECTORS VIRTUAL MEETING MINUTES

August 12, 2021

Board of Directors Members present:

- Jill Johnson, County Commissioner; Island County, Board Chair
- Peter Browning, County Commissioner; Skagit County
- Cammy Hart-Anderson, Snohomish County Human Services; designated alternate for Dave Somers,
 Snohomish County Executive
- Rud Browne, County Council Member; Whatcom County
- Sarah Hinman, Skagit County Public Health; designated alternate for Peter Browning
- Heidi Beazizo, Sr. Legislative Analyst, Snohomish County; designated alternate for Jared Mead, Snohomish County Council
- Cindy Wolf, County Council Member; San Juan County
- Barbara LaBrash, Human Services Manager, San Juan County; designated alternate for Cindy Wolf, County Council Member
- Sam Low, County Council Member, Snohomish County
- Jackie Mitchell, Behavioral Health Program Specialist, Whatcom County; designated alternate for Satpal Sidhu
- Duncan West, Chair; North Sound BH-ASO Advisory Board Chair

North Sound Behavioral Health Administrative Services Organization (ASO) staff present:

- Joe Valentine, Executive Director; North Sound BH-ASO
- Darrell Heiner, Accounting Specialist; North Sound BH-ASO
- Joanie Williams, Clerk of the Board; North Sound BH-ASO

Guests present:

No guests were present

Call to Order and Introductions – Chair Johnson

Chair Johnson was having technical issues with her computer and asked Cindy Wolf to chair the meeting, to which she complied. The Clerk of the Board (Joanie Williams) read the names of the meeting participants via the MS Teams platform.

Revisions to the Agenda - Chair

The Chair asked if there were any revisions to the agenda, there were none mentioned

Approval of the June 10, 2021, Minutes, Motion #21-33 – Chair

Peter Browning moved the motion for approval, Sam Low seconded, all-in favor, no abstentions, motion #21-33 carried

Comments & Announcements from the Chair

BOARD OF DIRECTORS VIRTUAL MEETING August 12,
MINUTES 2021

Jill Johnson noted that the Stabilization Center is open, fully operational and at capacity.

Reports from Members

Members gave reports from their respective counties, which included the impacts and concerns regarding HB 1310 and recent impacts of COVID

Comments from the Public

There were no comments from the public

Report from the Advisory Board

Duncan West (Advisory Board Chair) gave the report from the Advisory Board

Report from the Executive Director

Update on Recovery Navigator Program [James Dixon]

James Dixon gave an update on the Recovery Navigator Program. He answered questions from Board Members. Joe Valentine gave the report from the Executive Director which included the following topics:

- COVID FEDERAL BLOCK GRANT PLAN
- O OTHER 2021-2022 STATE BUDGET ALLOCATIONS [NEW PROGRAMS]
- WORKFORCE SHORTAGES UPDATE
- CRISIS SERVICES [old]
- IMPACT OF NEW LEGISLATION ON LAW ENFORCEMENT RESPONSE TO BEHAVIORAL HEALTH CRISES
- UPDATE ON BEHAVIORAL HEALTH FACILITIES

Report from the Finance Officer

Joe Valentine gave the report from the Finance Officer. He answered questions from Board Members

Report from the Governance Operations Committee

All matters listed with the Consent Agenda have been distributed to each Member for reading and study, are considered to be routine, and will be enacted by one action of the Executive Committee with no separate discussion. If separate discussion is desired, the item may be removed from the Consent Agenda and placed on the Regular Agenda by request of a Member.

Consent Agenda

Motion #21-34

- To review and approve the North Sound Behavioral Health Administrative Services Organization claims paid from June 1, 2021, through June 30, 2021, in the amount of \$1,344,746.19.
 - o Payroll for the month of June in the amount of \$151,890.76 and associated employer benefits in the amount of \$60,363,24.
- To review and approve the North Sound Behavioral Health Administrative Services Organization claims paid from July 1, 2021, through July 31, 2021, in the amount of \$3,884,636.04.
 - o Payroll for the month of June in the amount of \$147,764.60 and associated employer benefits in the amount of \$70,615.93.
- Review and approve budget adjustment.

Jill Johnson moved the motion for approval, Peter Browning seconded, all-in favor, none opposed, no abstentions, motion #21-34 carried.

Action Items

For Board Approval

Michele Osborne & Associates

Summary:

In April 2021 the ASO released a Request for Qualifications for a consultant to work with the ASO on Diversity Equity and Inclusion (DEI). Only one bid was submitted, however, this consulting firm has worked with the ASO previously on a Family Youth System Partner Round table (FYSPRT) project.

The scope of the work will be an examination of internal policies, practices, and culture. The consultant will also work with the ASO to develop a process and the tools to review our external provider network to ensure their policies, practices and culture are non-discriminatory and anti-racist as well. The project is fluid, working at a pace for individual and organization reflection and action over an 18-month period.

Motion #21-35

■ NS BH-ASO-Osborne & Assoc.-PSC-21 for the provision of DEI consultation work. The effective date of the contract is October 1, 2021, with a maximum consideration of \$147,000.

Peter Browning moved the motion for approval, Rud Browne seconded, all in favor, none opposed, no abstentions, motion #21-35 carried

North Sound BH-ASO FTE

Summary:

The 2021 legislative session has recognized the growing need for additional behavioral health programs by bringing innovative programs to our communities. One such program is the regional Community Behavioral Rental Assistance (CBRA) grant from Department of Commerce; this program requires coordination and oversight of the rental assistance program. Additionally, with the expansion of Federal Block Grant funds and several proviso services, we see a need to create this position. Ideally the position would be filled by October 1, 2021.

North Sound BH-ASO is requesting approval one FTE to coordinate and oversee the CBRA program, FBG expansion and proviso services.

Motion #21-36

 Approve one FTE position to develop and oversee the CBRA, FBG and proviso programs in the North Sound Region.

Motion #21-36 tabled

For Ratification

Consejo Counseling and Referral Services

Summary:

Consejo is a Behavioral Health Agency located in King County. They reached out to the ASO about providing telehealth services in our region. With the workforce shortages and limited access to services, engaging Consejo as a telehealth provider will provide additional access to services in the region. Eventually Consejo will have a physical presence in the region. This is a Fee for Service (FFS) contract.

Motion #21-37

- NS BH-ASO-Consejo-ICN-21 for the provision of telehealth services in the North Sound Region. This contract is encounter based; payments are made on services submitted through an electronic record. The contract term is July 1, 2021, through June 30, 2022, with an automatic one-year renewal on July 1, 2022, based on continued compliance with the terms of the contract.
- Jill Johnson moved the motion for approval, Cammy Hart Anderson seconded, all in favor, none opposed, no abstentions, motion #21-37 carried

Department of Commerce-Community Behavioral Health Rental Assistance (CBRA) Summary:

An allocation of \$1,366,830.00 is provided for rental assistance to eligible households who meet criteria. Criteria is-

- o Have a documented behavioral health condition,
- Eligible for a long-term supports program, i.e., HARPS, Foundation Community Supports, DSHS Aging & long-term supports, etc. and,
- Have a need for long-term housing support with no other payment alternative

The downstream contracts will be with Lifeline Connections our HARPS provider and housing agencies in the region. We will be reaching out to the housing agencies identified by Department of Commerce.

Motion #21-38

 Department of Commerce-North Sound BH-ASO-CBRA-21 for the provision of funding in the amount of \$1,366,830 for behavioral health rental assistance. The term of the Grant Agreement is July 1, 2021, through June 30, 2022.

Jill Johnson moved the motion for approval, Rud Browne seconded, all in favor, none opposed, no abstentions, motion #21-38 carried.

Following discussion, it was a noted that the ASO will send a letter to Providers asking them if there was additional flexibility, what would that look like

Mental Health Block Grant

Summary:

Tulalip Tribes is a provider of outreach services and traditional healing services for the at-risk youth. This contract was inadvertently left off the June Board of Director's agenda.

Motion #21-39

North Sound BH-ASO-Tulalip Tribes Family Haven-19-22 for the provision of funds to continue the at-risk youth outreach project. The funding for a one-year period is \$74,850. The contract term is July 1, 2019, through June 30, 2022, with an automatic one-year renewal on July 1, 2022, based on continued compliance with the terms of the contract.

Jill Johnson moved the motion for approval, Rud Browne seconded, all in favor, none opposed, no abstentions, motion #21-39 carried

Introduction Items

- 2021 2022 Federal Block Grant Plan
- 2021 2023 COVID Federal Block Grant Plan

Joe Valentine spoke about the Federal Block Grant Plan and the COVID Federal Block Grant Plan. He noted that an early draft will be sent out to the Board for input.

Adjourn 3:05 p.m.

Next meeting: September 9, 2021





Advisory Board Brief, September 8, 2021

The Advisory Board met on September 7, and the following items were discussed:

— Advisory Board

- **Pre-Meeting:** Non pre meeting month
- Co-Occurring Disorders Conference: Announced for interested members in attending the virtual conference October 4-5
- The Ombuds gave their Semi-Annual Report
- Mental Health Block Grant and Substance Abuse Block Grant allocations and priorities were reviewed. Motion made to approve both grants. Motion Carried

— Executive Director

- The Executive Director reported on the following
 - COVID Block Grant Plan
 - Workforce Shortages Update
 - Crisis Services
 - Continuing Impact of HB 1310 on Law Enforcement Response
 - Recovery Navigator Program
 - Substance Use Recovery Services Advisory Committee
 - Community Behavioral Residential Assistance Program
 - FY 2021-2022 GF-S/Proviso Spending Plan
- The Action Items were passed and recommended to the Board of Directors

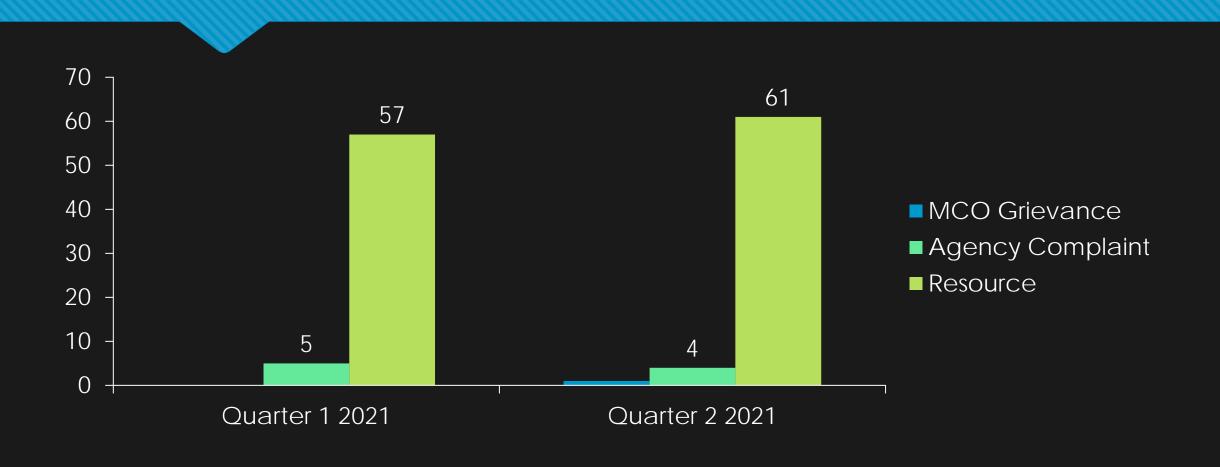
— Finance/Executive Committee

 The August Expenditures were passed and recommended to the Board of Directors for approval

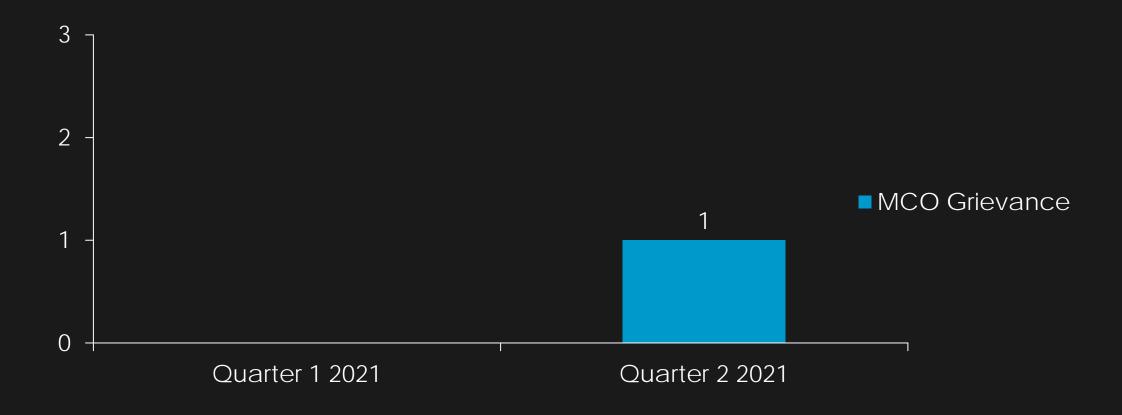
North Sound Behavioral Health Ombuds

2021 Semi-Annual Report

Ombuds Services Overview



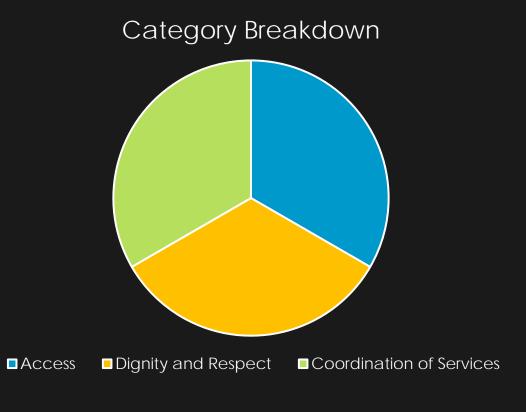
MCO Level Grievance



Single Grievance Overview

- Female
- 50-70 years old
- Mental Health Service type
- MCO: Community Health Plan of WA

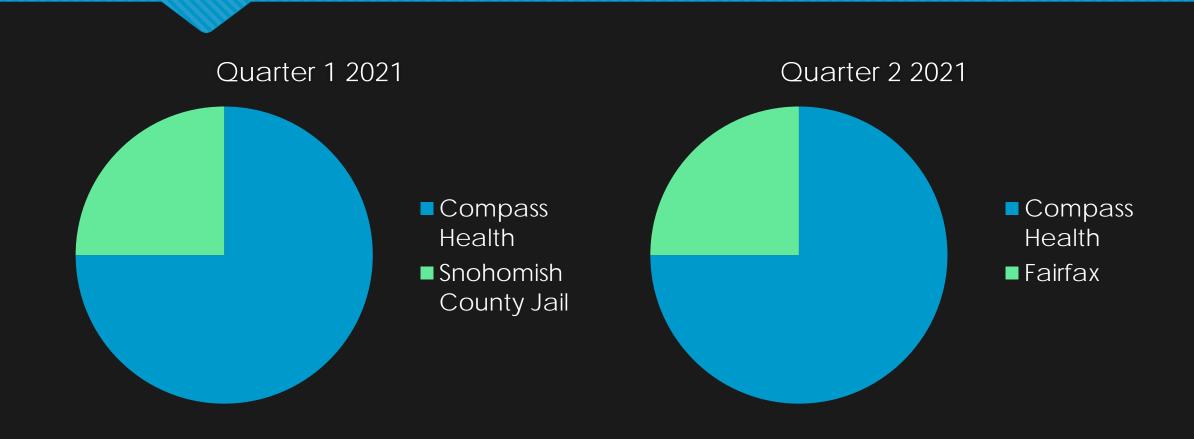
Grievance Categories



Complaint Breakdown

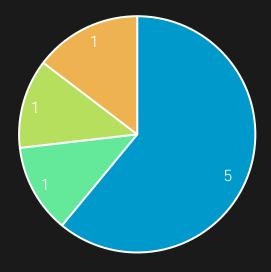
- Agency
- Complaint Categories
- Service Type
- Insurance Type
- Payer for Service

Agency Complaints




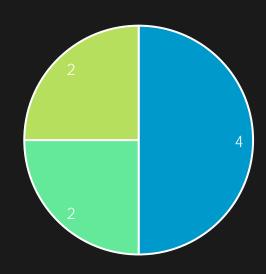
Complaint Categories

Quarter 1, 2021



Case 1: Access, dignity & respect Case 2: Access Case 3: Access Case 4: Access. Other Case 5: Access, service intensity





Case 1: Access Case 2: Access. dignity & respect, coordination of care Case 3: Access Case 4: Access,

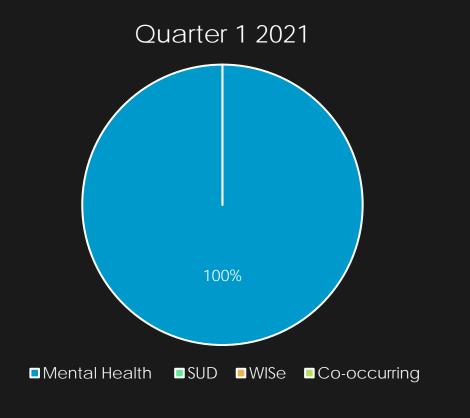
dignity & respect, coordination of

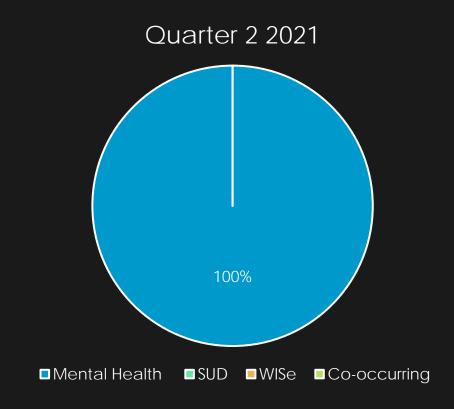
care

■ Access ■ Dignity & Respect ■ Service Intensity ■ Other

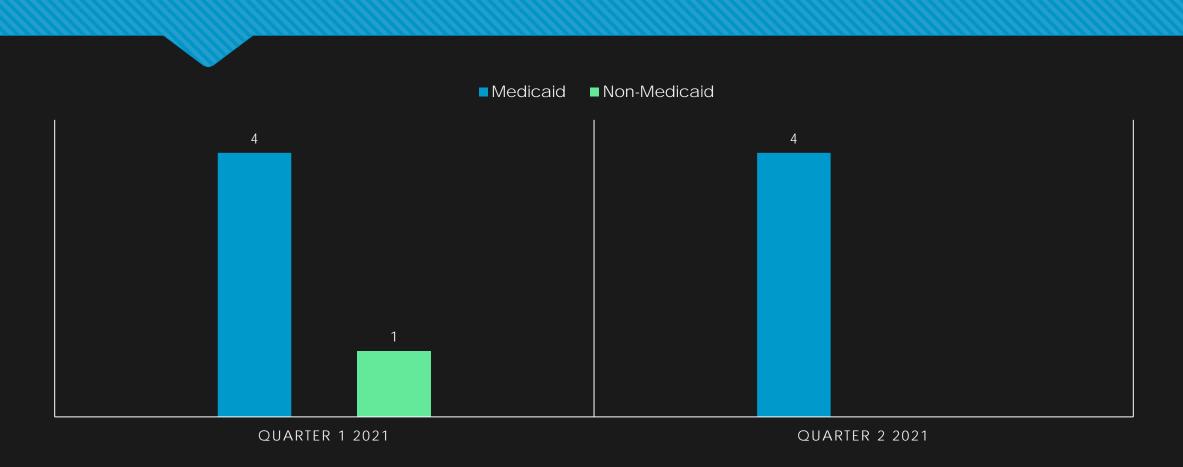
■ Access ■ Dignity & Respect ■ Coordination of Services

Service Type

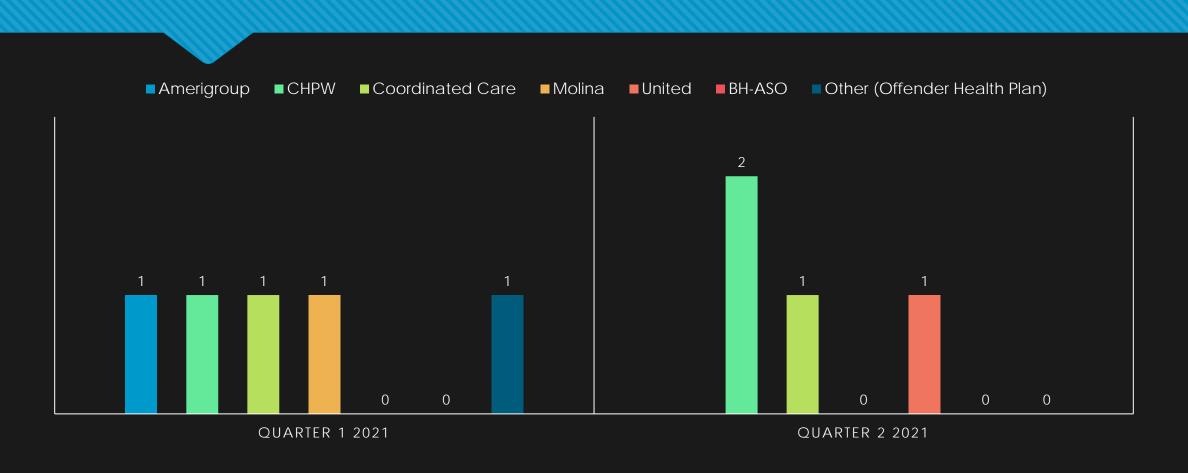




Insurance Type



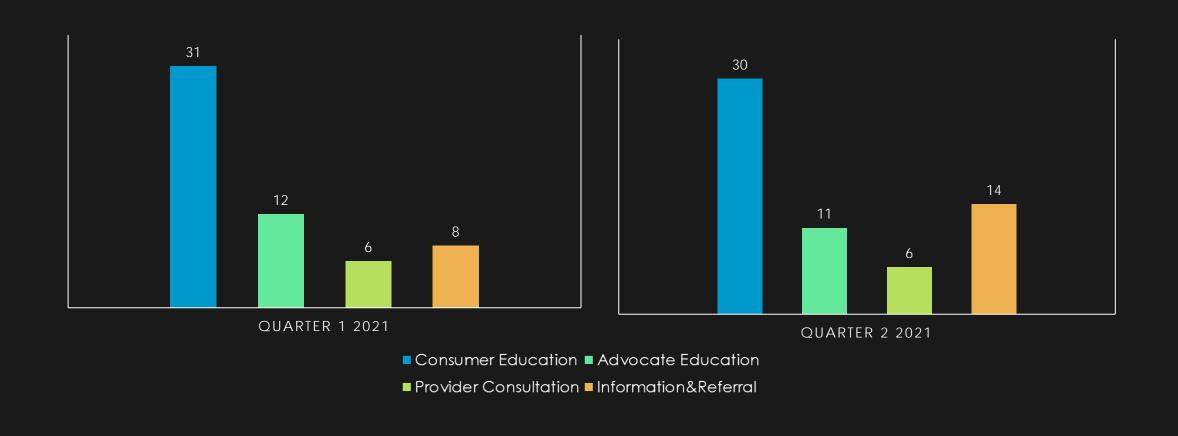
Payer for Service



Resource Definitions

- Consumer: an individual who is currently receiving services
- Advocate: a family member, friend, or authorized representative of an individual
- Provider: an agency or professional providing direct service to an individual
- ☐ Information & Referral: a nonbehavioral health related concern

Resource Breakdown



Trends

Quarter 1, 2021

- Agencies throughout the region continue to close down services
- Increase in high wait times for outpatient SUD services
- Increase in high wait times for outpatient mental health services

Quarter 2, 2021

- Increase in high wait times for outpatient SUD services
- Increase in high wait times for outpatient mental health services
- Increase in contacts from providers/employees who are expressing complaints about the facilities they are employed with or coordination of services with other providers
- Problems accessing individuals staying ITA at a hospital setting and staff refusing to connect Ombuds to patient even though Ombuds provided the name and access code
- Increase of complaints involving Access to behavioral health services due to high wait times or unavailability at our local providers

Ombuds Trainings

Quarter 1, 2021

- Webinar for DBHR call for Behavioral Health Service Providers
- Webinar for Authorized Generic Drugs & Their Role in Mental Health Treatment
- WA State Behavioral Health Ombuds Quarterly Training
- One-day Summit: recovery Housing in Washington
- Neighborhood relations and Neighbor resistance to recovery webinar

Quarter 2, 2021

- Training in DBT Skills through Holding the Hope
- Training in combining Motivational Interviewing and CBT Skills
- Behavioral Health Ombuds State Training
- Older Adult Mental Health Day Webinar
- The Golden Thread of Documentation (6 week training)
- 2 Week Certified Peer Counseling Training for Ombuds Specialist
- Meth and Opioid Use Disorder Webinar

Questions

North Sound Behavioral Health Ombuds

Presented By: Katelyn Morgan, Samantha Moore, and Lizeth Vizcaino-Sandoval

330 Pacific Place Mount Vernon, WA 98273

(Phone) 360-416-7004 (Toll Free) 1-888-336-6164 (Fax) 360-416-7550



North Sound BH ASO Executive Director's Report September 9, 2021

1. COVID BLOCK GRANT PLAN

- The proposed COVID Block Grant Plan has been drafted based on the priorities identified in the stakeholder survey and by the Advisory Board. An ad-hoc committee of the Advisory Board reviewed and provided additional input into the draft plan.
- The Plan was reviewed and approved by the Advisory Board at their September 7 meeting.

2. WORKFORCE SHORTAGES UPDATE

• HCA staff provided an update to the bi-weekly statewide MCO/ASO Clinical Coordination group on their workplan to implement some of the recommendations in the state Behavioral Health Workforce Report. [the link below is to the full state report]

https://www.wtb.wa.gov/planning-programs/health-workforce-council/behavioral-health-group/

- The purpose of their presentation was to discuss with the MCOs and ASOs how we can assist with implementing some of these recommendations with both funding and coordination.
- Some of the key themes that emerged from the presentation and discussion were:
 - > Focusing on retention of existing behavioral health staff
 - ➤ Conducting focus groups with line staff to get their input on what would support retention
 - ➤ Encouraging providers to use a full continuum of skill levels, e.g., Bachelor level and Certified Peers, so that masters level clinicians can be used more for persons with higher acuity
 - ➤ Providing assistance to providers in making changes to their business model to take advantage of "team-based care" approaches
 - ➤ Helping providers improve their electronic billing systems since many are still losing revenue.
 - And continuing to streamline the billing and data reporting requirements that providers must deal with.
- The MCO/ASO Clinical Coordination Group has forming an ad-hoc workgroup to identify the specific areas where we can assist. I have volunteered to facilitate this ad-hoc group.

3. CRISIS SERVICES

- a. Weekly Crisis Capacity Indicator Report through [insert new date] [attachment #1]
- The trend line for the number of calls to the Crisis Line continues to gradually increase.
- The number of dispatches of mobile crisis outreach teams remains at the historically high level.
- Utilization of crisis services by youth have jumped again in the last 2 weeks.
- There appears to be a temporary decrease in DCR staffing capacity and in the last two weeks, the average time for crisis team dispatch has exceeded the 2-hour target.

- b. North Sound Crisis System Metrics Report– through July 2021 [attachment #2-summary page only]
- The North Sound Crisis Metrics report shows that all key metrics have been met through July.
- Calls to the Crisis Line in July were higher than the average for the previous 12 months.
- The number of ITA investigations and detentions were consistent with the average for the previous 12 months. Average dispatch time had increased but will still below the 2-hour target

c. North Sound Crisis System Dashboard-through July 21, 2021 [attachment #3]

- The North Sound Crisis System Dashboard displays an unduplicated number of persons receiving crisis services by county.
- It also shows that up through July 21, crisis services had been increasing gradually every month.

4. CONTINUING IMPACT OF HB 1310 ON LAW ENFORCEMENT RESPONSE

- New legislation passed this session has caused law enforcement agencies to review their
 policies regarding dispatch to behavioral health crisis episodes in the community. HB 1310
 restricts the use of physical force by law enforcement when there is no crime being
 committed or no "imminent" threat of physical injury.
- This has led to reports from Designated Crisis Responders, hospitals, and some behavioral health treatment facilities of local law enforcement deciding not to dispatch either by themselves or in conjunction with a DCR.
- It has also led to some law enforcement agencies declining to transport persons in a behavioral health crisis to hospital emergency rooms or crisis stabilization facilities.
- HCA has engaged both the AG's office and Governor's office in discussions on the need to
 respond to this situation. Along with other ASOs we are collecting documentation from our
 DCR teams on specific incidents in which law enforcement is declining to respond or
 declining to engage with a person in crisis and/or transport them to the hospital.

5. RECOVERY NAVIGATOR PROGRAM

- HCA has issued the program guidelines for the Recovery Navigator Program as well as the regional allocations.
- The allocation for the North Sound region is \$2,619,377. This allocation is intended to cover the cost of 2 outreach recovery navigators per county, project managers, supervisors, and some support costs such as transportation.
- James Dixon, the North Sound Regional Recovery Program Coordinator is developing the proposed "Regional Recovery Navigator Program Plan" based on the guidelines issued by HCA and input from a wide variety of regional stakeholders.
- The plan is due to HCA by October 1. Once HCA approves the plan, they will release the program funds.

6. SUBSTANCE USE RECOVERY SERVICES ADVISORY COMMITTEE

- ESSB 5476 with created the Regional Recovery Services Navigator Program also called for the establishment of a "Substance Use Recovery Services Advisory Committee".
- This committee is to develop measures to help individuals with substance use disorder access outreach, treatment, and recovery support services.
- The committee is to include persons with lived experience and an application to be considered is posted on the HCA website at:
- State v. Blake: ESB 5476 and behavioral health expansion | Washington State Health Care Authority
- Applications are due to HCA by **September 10.** Several members of our Advisory Board have applied.

7. COMMUNITY BEHAVIORAL RESIDENTIAL ASSISTANCE PROGRAM [CBRA]

- We issued a Request for Letters of Interest for housing services providers who would like to be considered for a contract to manage the new CBRA funds.
- This request for letters of interest as well as the Department of Commerce [DOC] guidelines are also posted on our website at: https://nsbhaso.org/formsreports
- The Department of Commerce [DOC] has allocated \$1,308,750 to the North Sound region for long term housing assistance. Attached is how this allocation might be distributed to the counties based on percentage of Medicaid population. [attachment # 4]
- We have received a number of responses to our request for Letters of Interest and will be conducting interviews with each of the organizations interested in contracting to provide rental assistance to see if they can meet the guidelines for the program.

8. FY 2021-2022 GF-S/PROVISO SPENDING PLAN

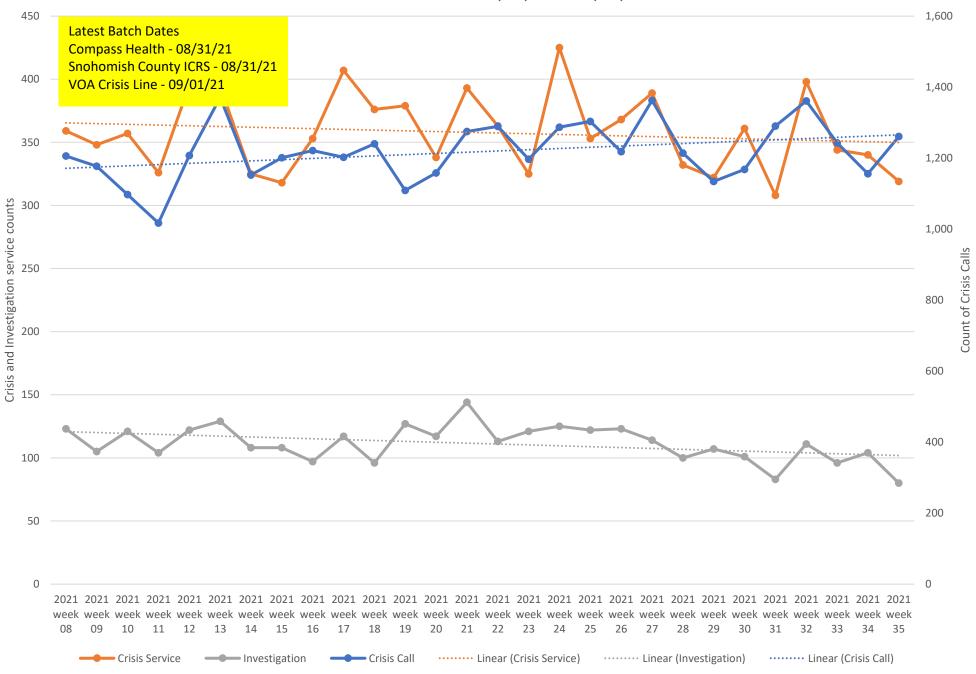
- We have submitted our proposed spending plan to HCA to cover the July-December 2021 time period. The plan proposes how we intend to "spend down" the remaining General Fund balances from the 2020-2021 Fiscal Year.
- The challenge to fully leverage all state allocated funds continues to be in certain categories of "proviso funds", such as "Assisted Outpatient Treatment", Trueblood misdemeanor funds, and Dedicated Marijuana Account dollars.
- An internal BH-ASO Fiscal Workgroup is developing strategies to better leverage proviso dollars.

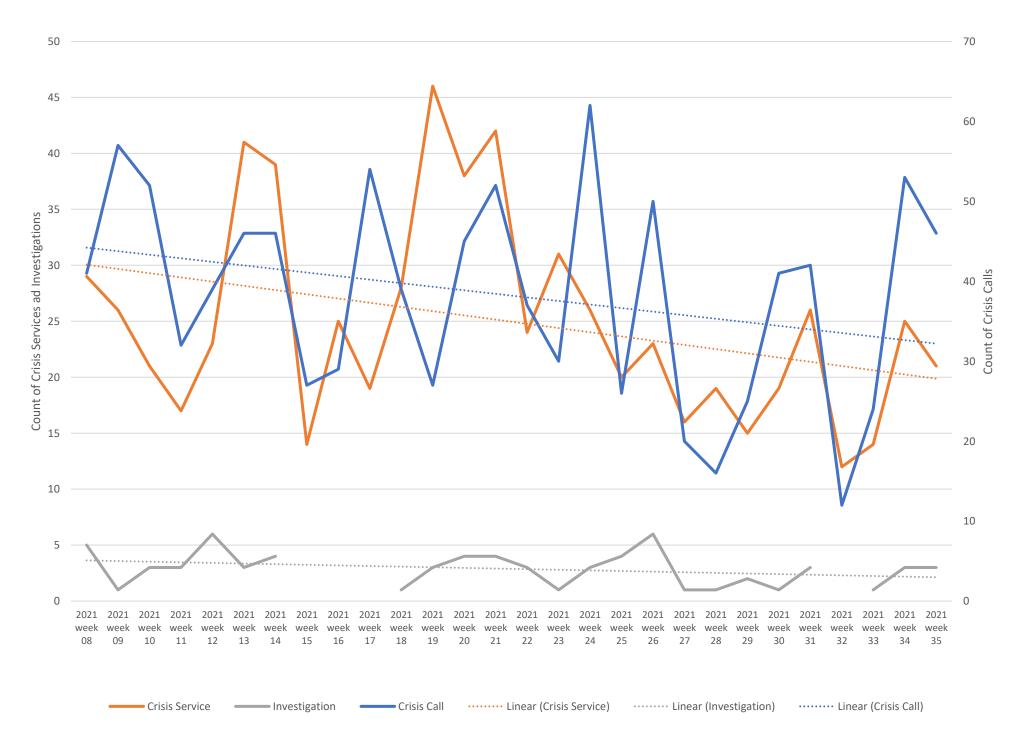


Weekly Crisis Capacity Indicator Snapshot

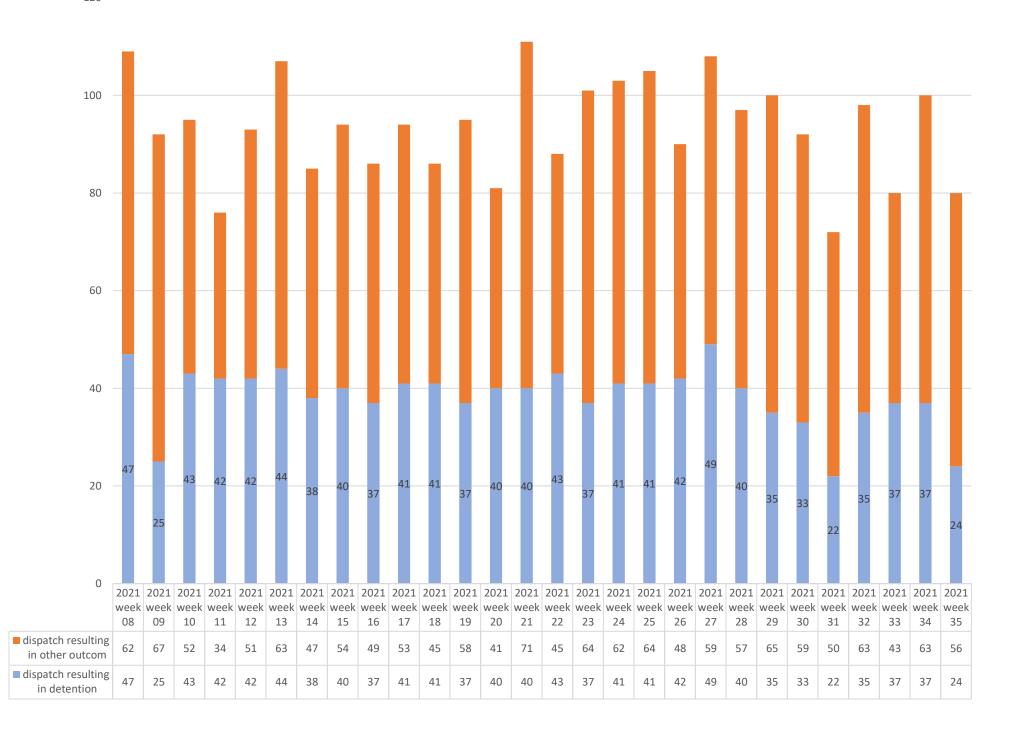
* Weekly Clisis Capacity illulcator shapshot
Crisis Data - dates 02/14/21 to 08/28/21
Crisis Data: Ages 0-17 - dates 02/14/21 to 08/28/21
All DCR Dispatches - dates 02/14/21 to 08/28/21
Weekly Staff Count - Staff providing Crisis or Investigaion services 02/14/21 to 08/28/21
Average dispatch time for Emergent investigations from 02/14/21 to 08/28/21
Hospital placement locations (Invol and Vol) - No adjustment has been made for timely data - recent weeks likely low
Telehealth only, crisis and investigation services from 02/14/21 to 08/28/21
Crisis Service Unit Percent - Crisis Service units divided by Crisis units + Investigation units
Washington State Indicators of Anxiety or Depression Based on Reported Frequency of Symptoms During Last 7 Days
Place of Service -Crisis Services, percent of total by week
Place of Service -Investigations, percent of total by week
New COVID-19 Cases Reported Weekly per 100,000 population - 11/17/20 to 09/01/21
Total Hospitalized Adults - COVID-19 (confirmed or supected) 7 day average

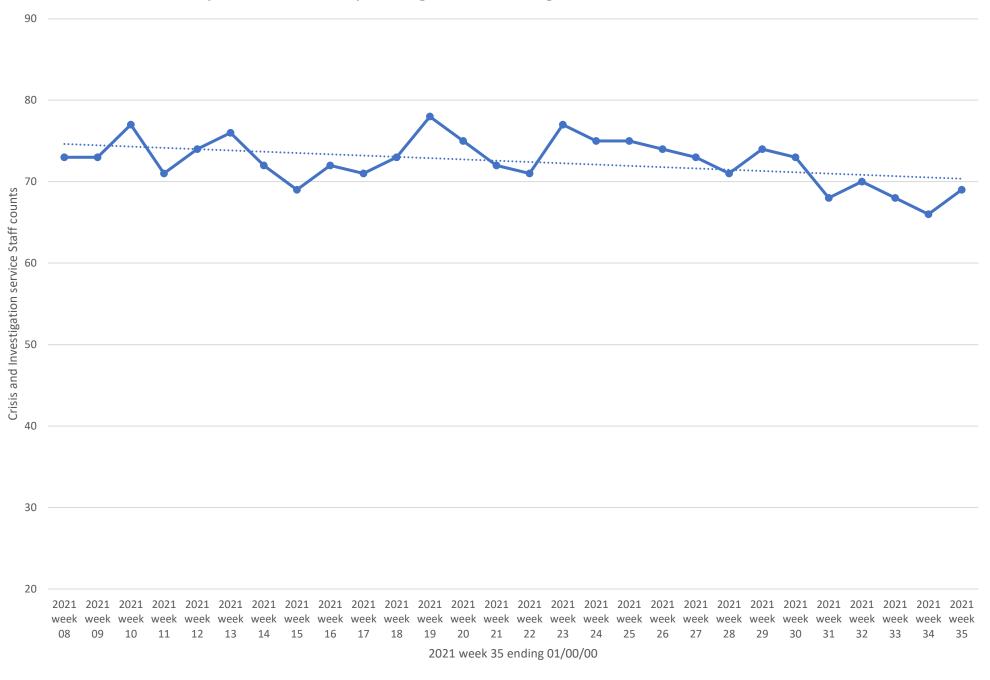
Crisis Data - dates 02/14/21 to 08/28/21



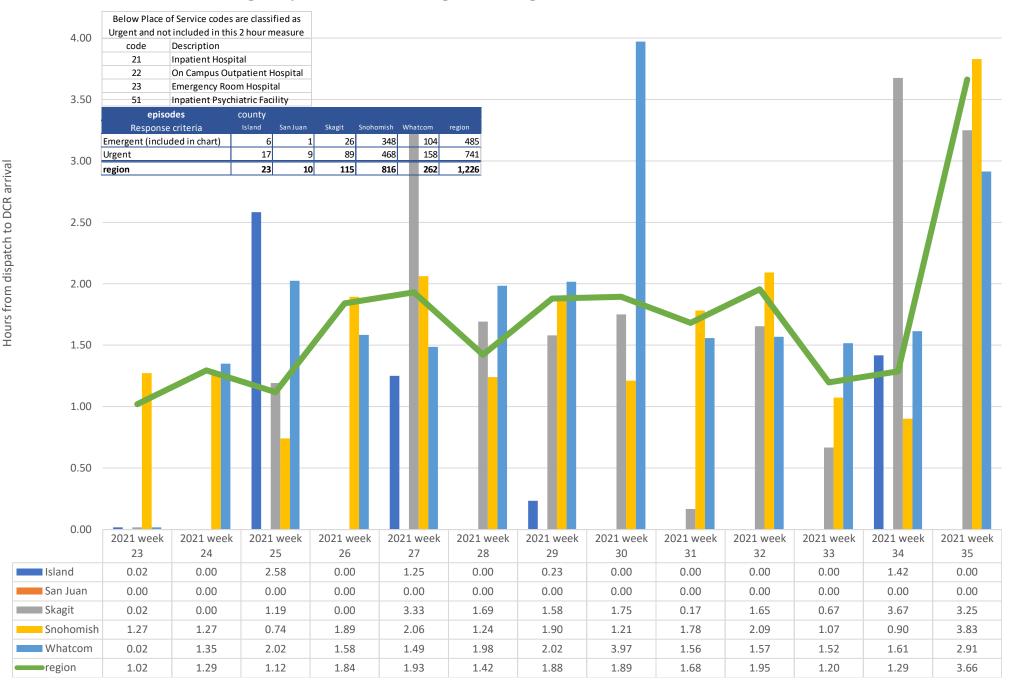


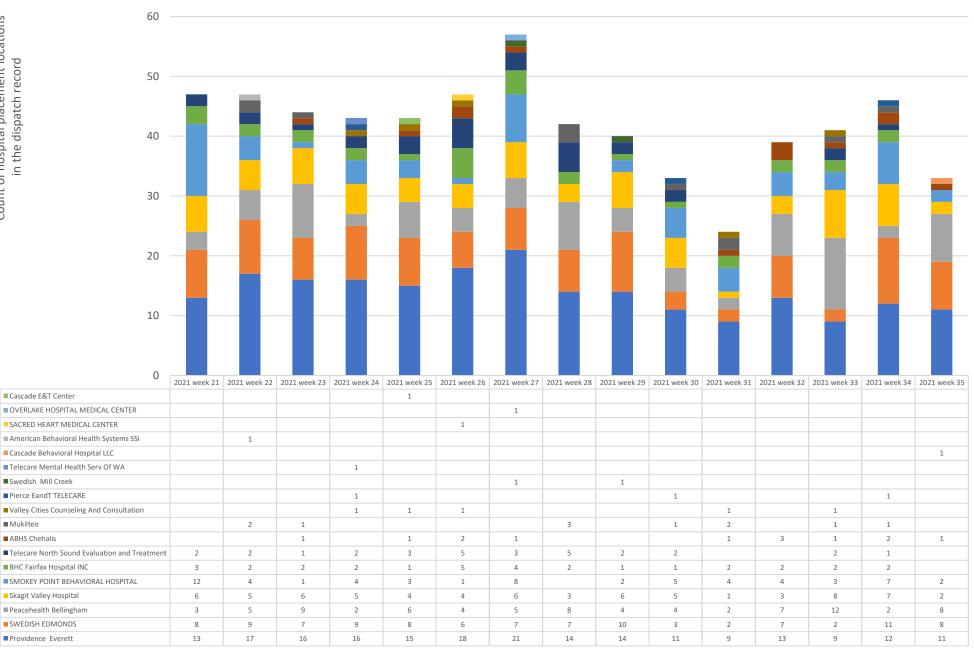






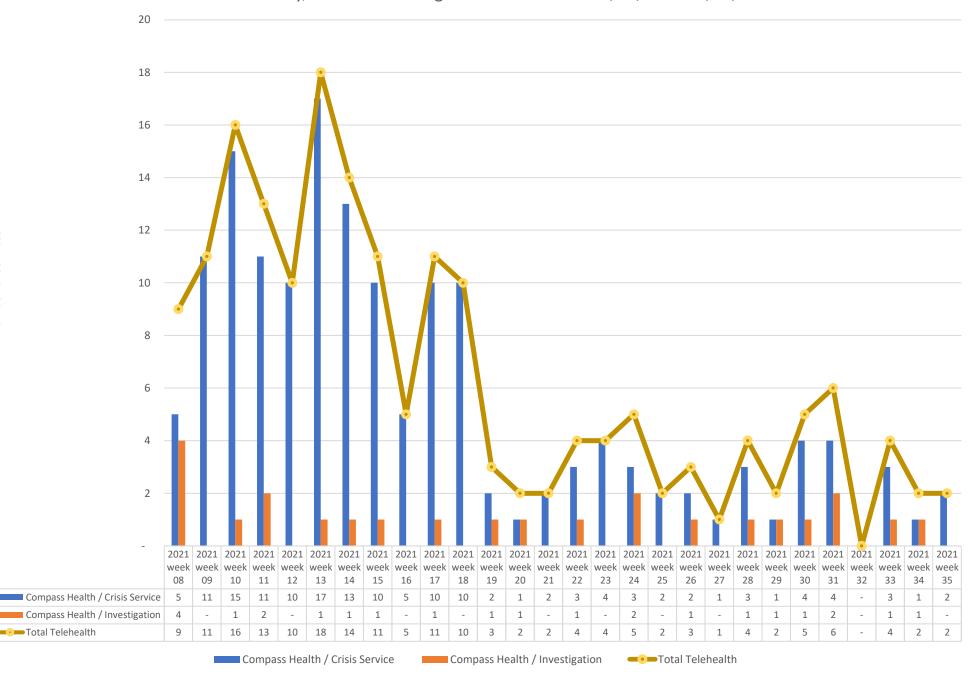
Average dispatch time for Emergent investigations from 02/14/21 to 08/28/21

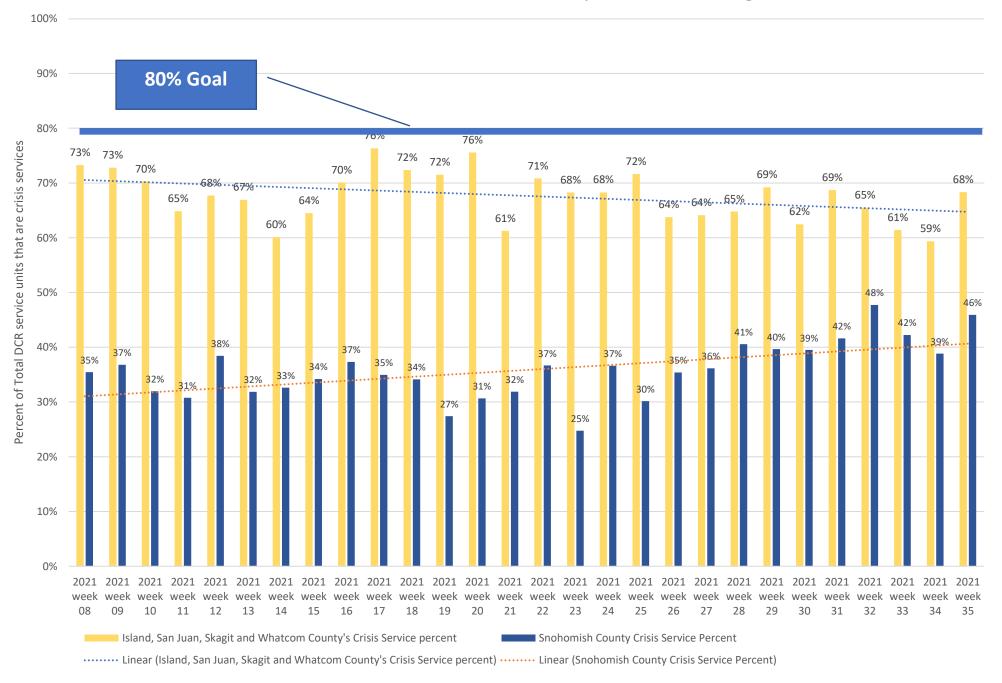




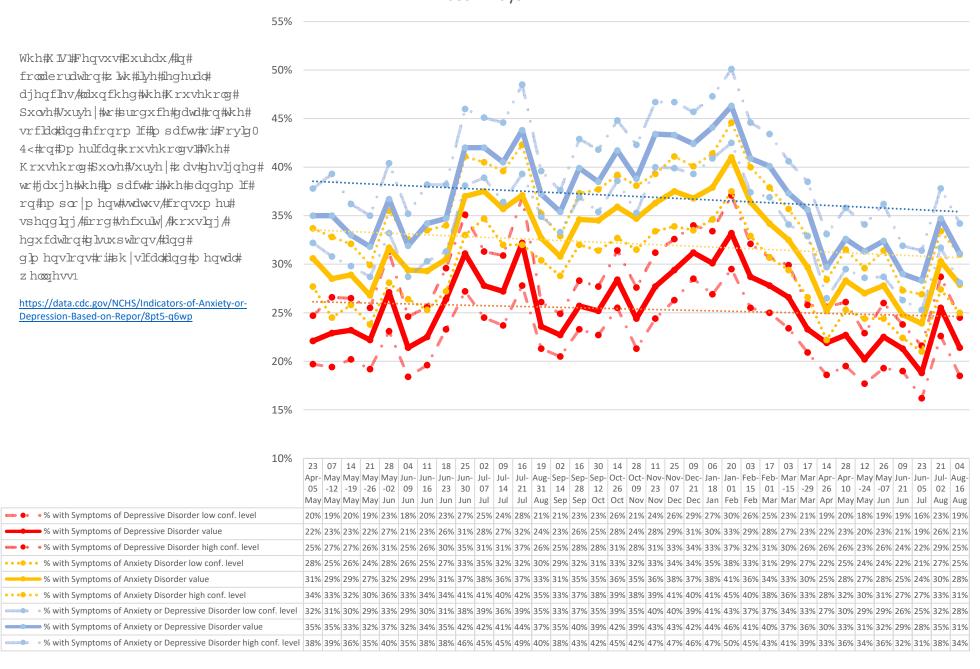
■ Mukilteo

■ ABHS Chehalis

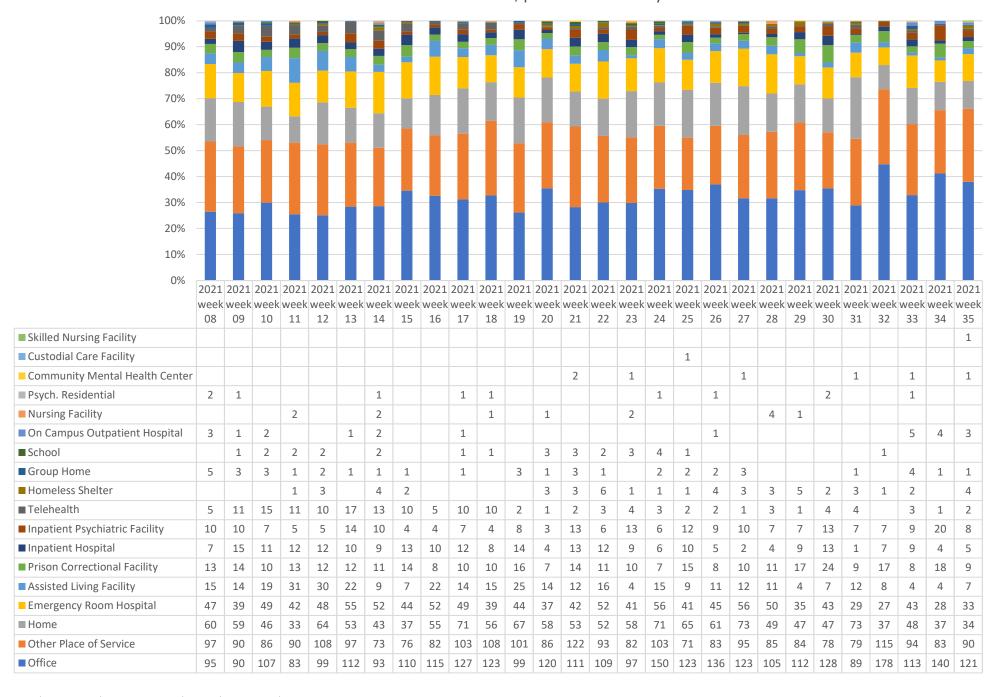




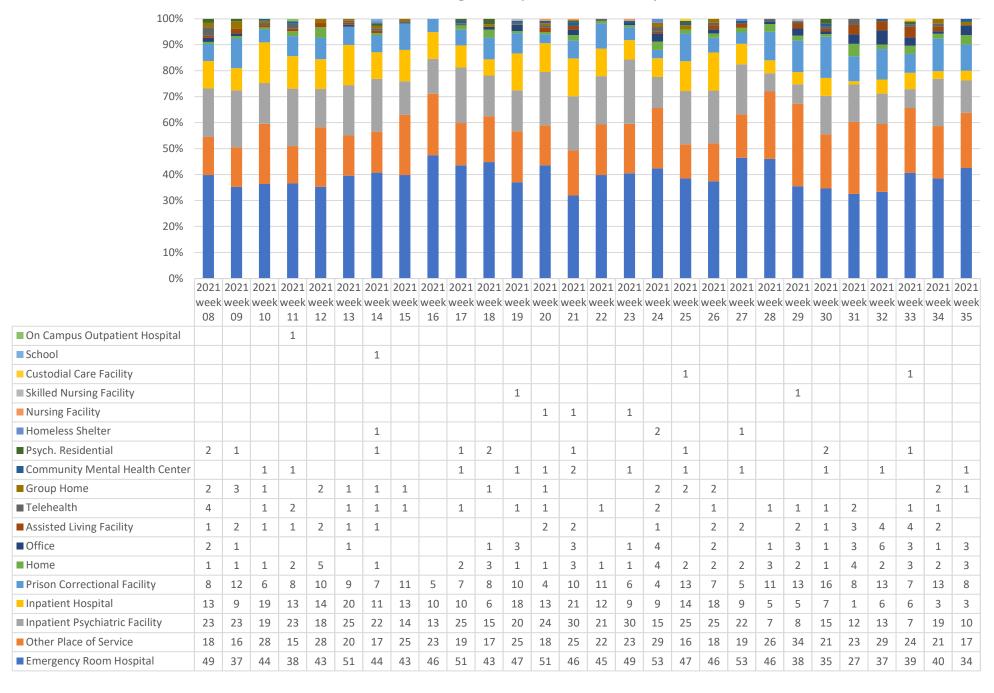
Washington State Indicators of Anxiety or Depression Based on Reported Frequency of Symptoms During Last 7 Days

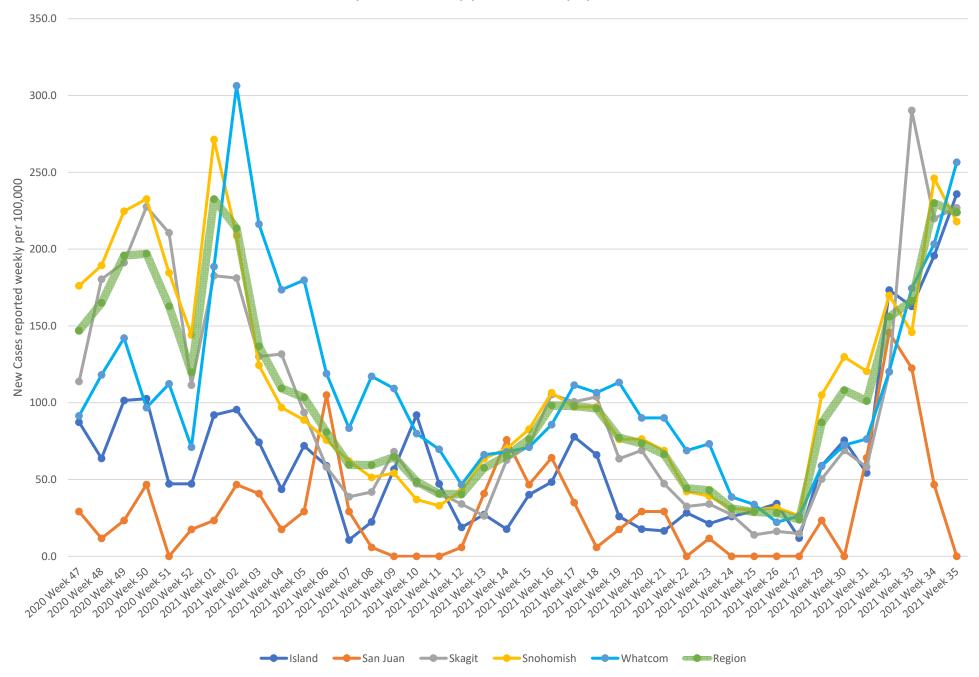


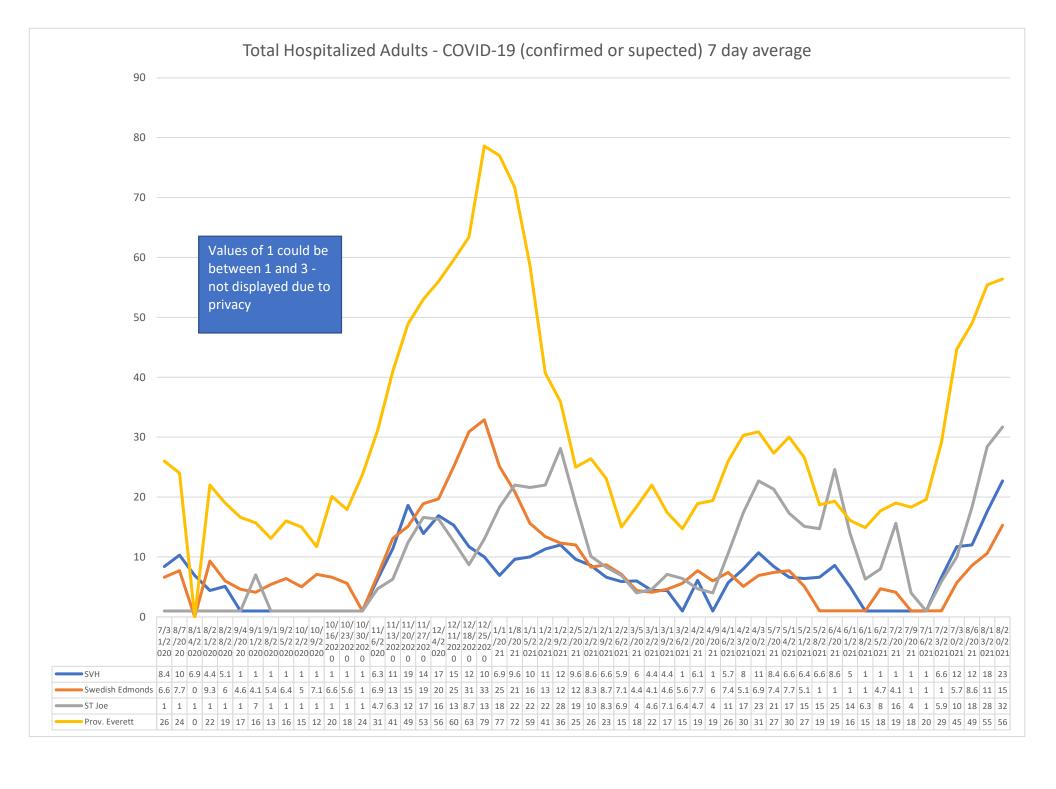
Place of Service - Crisis Services, percent of total by week



Place of Service -Investigations, percent of total by week







North Sound Crisis Metric and Reporting

Call Center, DCR dispatch and Crisis Services

Executive Summary

Crisis System Metric Dashboards

North Sound Crisis Calls

Period From Aug-20 To Jul-21

			0		
	crisis calls	Calls	Calls LT 30	Average	Calls
Prior 12 mo. Avg	3,687	3,516	3,246	0:00:26	171
Min	2,676	2,446	2,066	0:00:17	76
Max	4,582	4,312	3,913	0:00:38	322
St dev	495	491	499	0:00:06	78
Jul-21	3,978	3,894	3,592	0:00:28	84
Current Month	0	0	0	0	0

North Sound Investigations

Period From Aug-20 To Jul-21

				•			
	invest.	detentions	MH invest.	SUD invest.	MH and SUD	Referred from	avg dispatch
Prior 12 mo. Avg.	420	184	246	24	148	37	1.19
Min	342	150	198	14	128	24	0.83
Max	509	249	297	38	173	55	1.76
Standard dev.	43	24	27	6	14	8	0.23
Jul-21	409	150	248	21	134	43	1.41
Current Month							

	Detentions and Commitments	Less Restrictive Options MH	Voluntary MH Treatment	Other	No Detention Due to Issues		
Drior 12 mo. Ava	198	Options will	127		7		
Prior 12 mo. Avg.	170	2	127	85	/		
Min	161	0	91	63	2		
Max	263	6	165	125	13		
Standard dev.	24	2	22	16	3	②	Inside 2 stdev
Jul-21	161	5	116	125	2	•	at 2 stdev
Current Month	②	②	②	8	②	8	outside 2 stdev

Areas outside limits

Crisis Calls metrics outside limits

No measures changed beyond the 2 standard deviation limit.

Investigation metrics outsidHi Nde limits

Investigations with the Outcome of 'Other' increased beyond the 2 standard deviation limit. Interventions to reduce this category have been discussed, perhaps advertising its availability with the unintended consequence of increasing its use as an outcome.

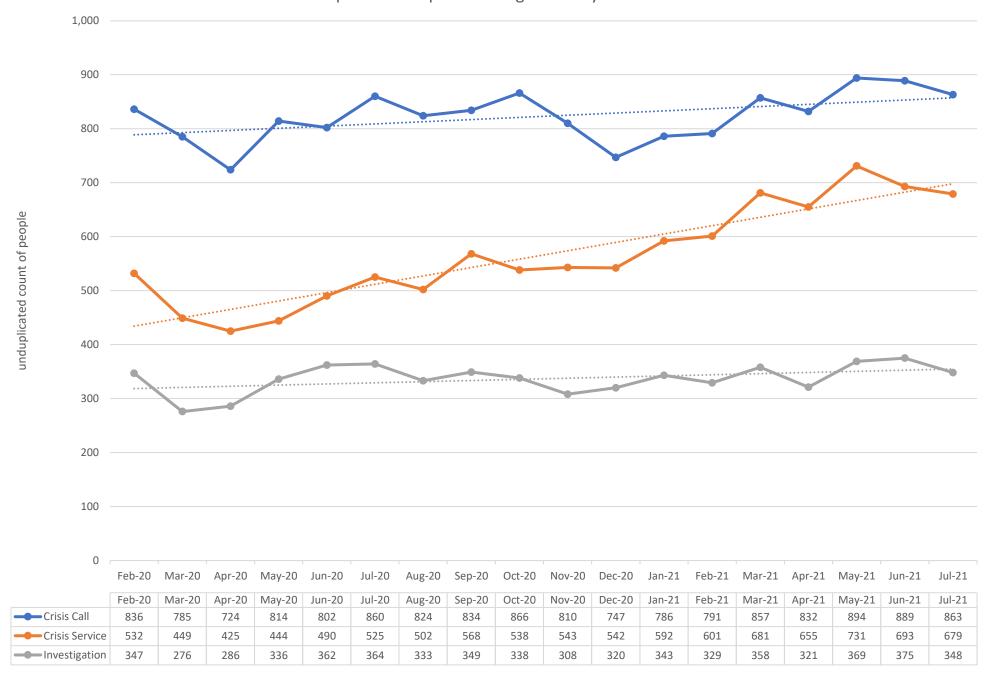
Revised:8/19/2021 Page 5 of 51



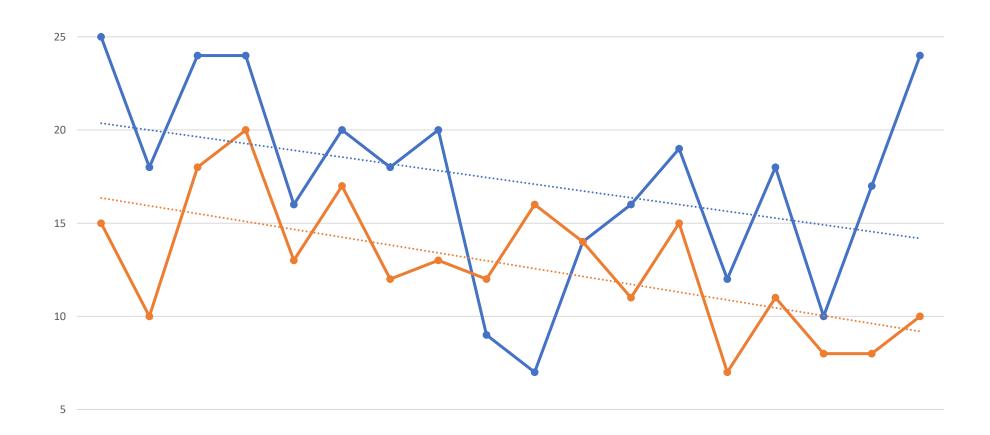
North Sound Crisis System Dashboard

	<u>-</u>
Page 2	Unduplicated People receiving a crisis system service
Page 3	Island - Unduplicated People receiving a crisis system service
Page 4	San Juan - Unduplicated People receiving a crisis system service
Page 5	Skagit - Unduplicated People receiving a crisis system service
Page 6	Snohomish - Unduplicated People receiving a crisis system service
Page 7	Whatcom - Unduplicated People receiving a crisis system service
Page 8	Region Designated Crisis Responder (DCR) Investigations
Page 9	Region DCR Investigation Referral Sources
Page 10	Region DCR Investigation Outcomes

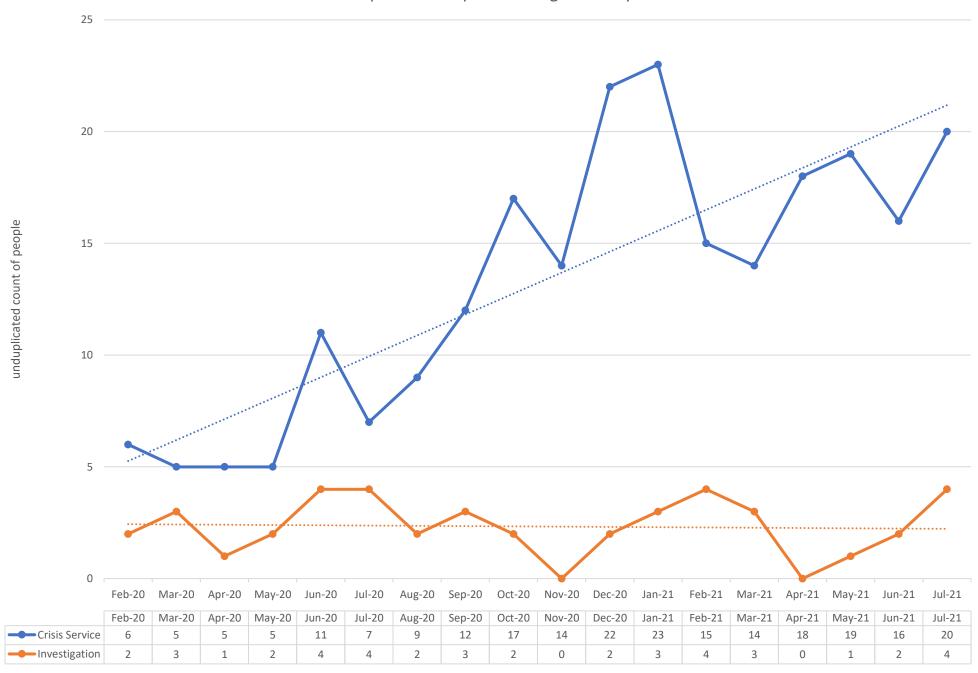
Unduplicated People receiving a crisis system service

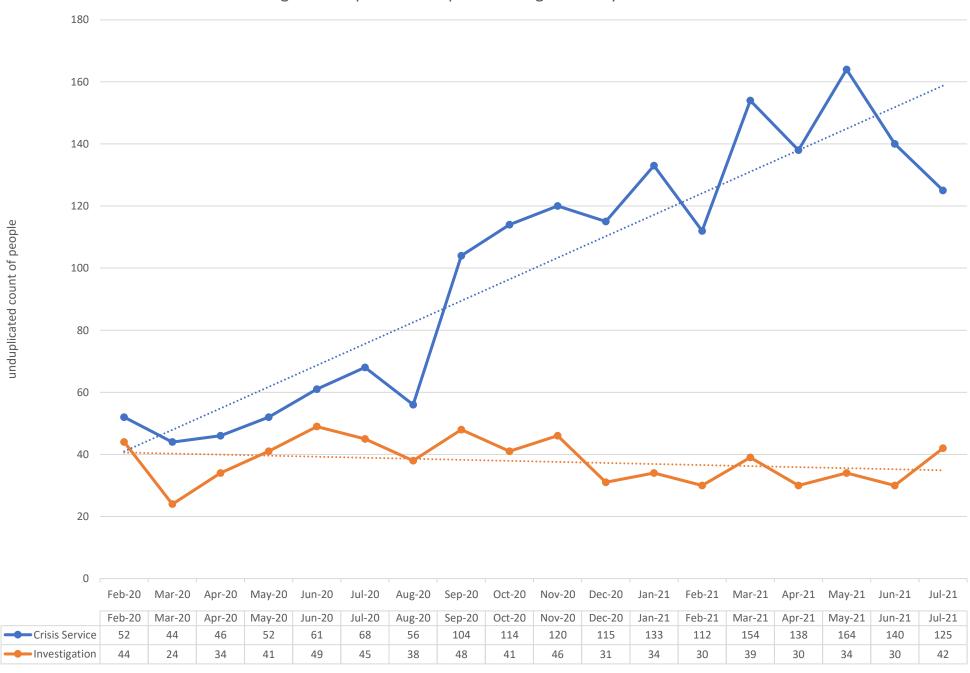




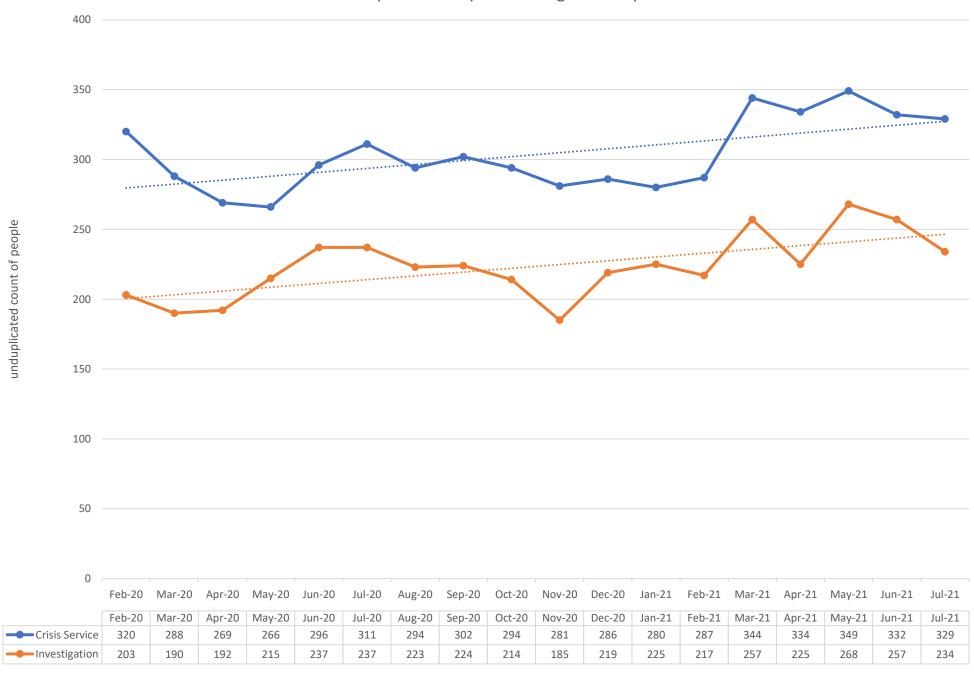


0							ı						1		ı	I		1
	Feb-20	Mar-20	Apr-20	May-20	Jun-20	Jul-20	Aug-20	Sep-20	Oct-20	Nov-20	Dec-20	Jan-21	Feb-21	Mar-21	Apr-21	May-21	Jun-21	Jul-21
	Feb-20	Mar-20	Apr-20	May-20	Jun-20	Jul-20	Aug-20	Sep-20	Oct-20	Nov-20	Dec-20	Jan-21	Feb-21	Mar-21	Apr-21	May-21	Jun-21	Jul-21
Crisis Service	25	18	24	24	16	20	18	20	9	7	14	16	19	12	18	10	17	24
Investigation	15	10	18	20	13	17	12	13	12	16	14	11	15	7	11	8	8	10

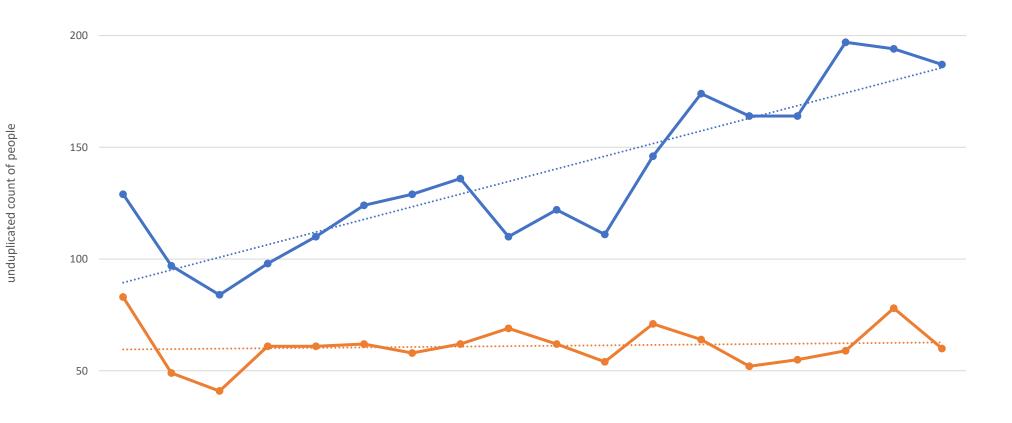




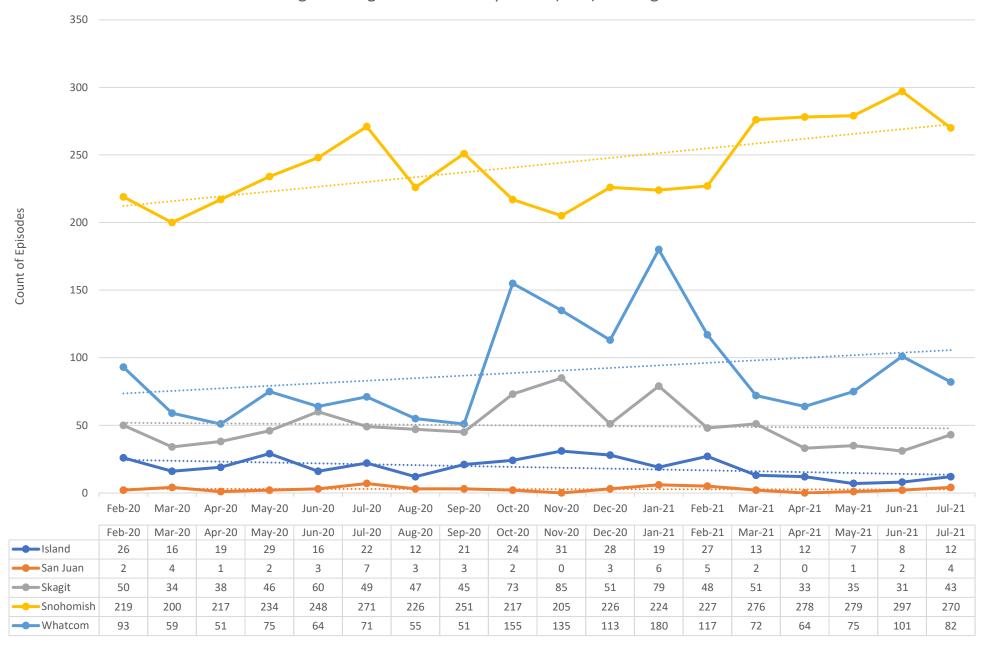
Snohomish - Unduplicated People receiving a crisis system service







0			1	1			I						1					
	Feb-20	Mar-20	Apr-20	May-20	Jun-20	Jul-20	Aug-20	Sep-20	Oct-20	Nov-20	Dec-20	Jan-21	Feb-21	Mar-21	Apr-21	May-21	Jun-21	Jul-21
	Feb-20	Mar-20	Apr-20	May-20	Jun-20	Jul-20	Aug-20	Sep-20	Oct-20	Nov-20	Dec-20	Jan-21	Feb-21	Mar-21	Apr-21	May-21	Jun-21	Jul-21
Crisis Service	129	97	84	98	110	124	129	136	110	122	111	146	174	164	164	197	194	187
Investigation	83	49	41	61	61	62	58	62	69	62	54	71	64	52	55	59	78	60



Month of Dispatch

■ School

■ Community

■ Care Facility

Professional

■ Law Enforcement

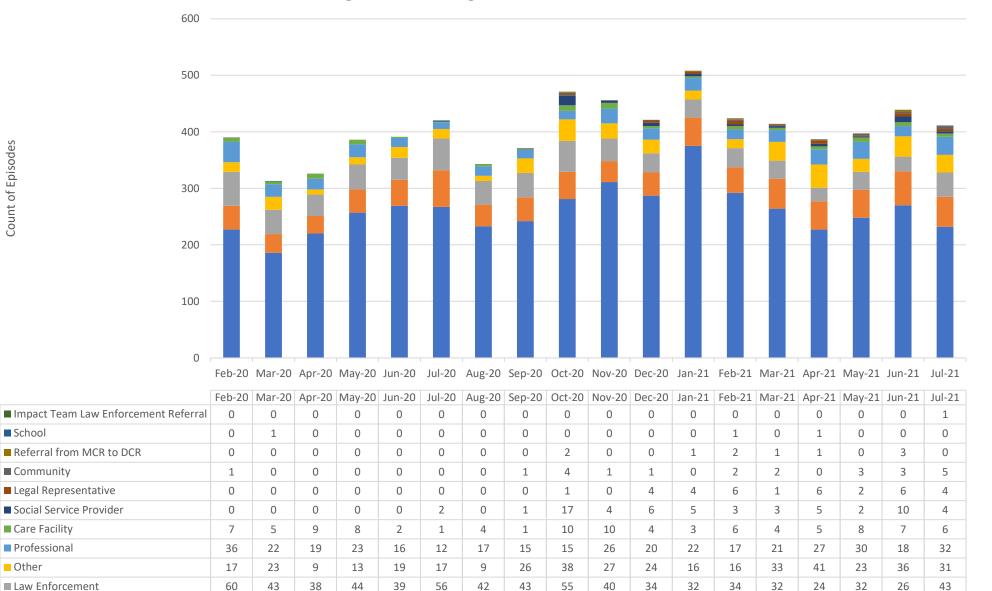
Other

Family

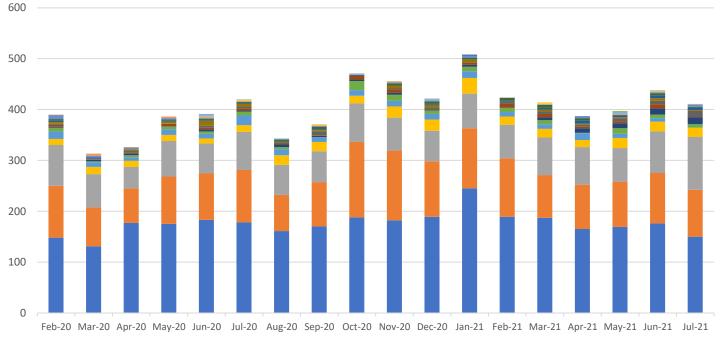
■ Hospital

■ Legal Representative

■ Social Service Provider



Month of Dispatch



	Feb-20	Mar-20	Apr-20	May-20	Jun-20	Jul-20	Aug-20	Sep-20	Oct-20	Nov-20	Dec-20	Jan-21	Feb-21	Mar-21	Apr-21	May-21	Jun-21	Jul-21
■ Petition filed for outpatient evaluation	0	0	0	0	0	0	0	0	0	0	1	2	0	0	0	0	0	0
■ Referred to chemical dependency inpatient program	0	0	0	0	0	1	1	0	0	0	0	0	0	0	0	2	1	0
Referred to chemical dependency residential program	0	0	0	0	3	0	0	0	0	0	1	0	0	0	0	3	0	0
Referred to sub acute detox	0	0	0	0	0	1	0	2	0	1	0	0	0	3	0	0	1	1
■ Referred to acute detox	0	0	0	0	3	1	0	0	2	1	1	0	1	1	0	1	1	0
Referred to chemical dependency intensive outpatient program	1	4	1	3	2	2	0	1	0	1	0	0	0	0	0	1	1	0
Filed petition - recommending LRA extension.	8	3	3	3	1	0	2	2	1	2	2	4	0	1	4	1	2	5
■ No detention - E&T provisional acceptance did not occur within statutory timeframes	3	0	0	2	2	2	2	5	0	3	4	3	5	6	4	1	4	1
■ Referred to crisis triage	3	3	0	2	2	2	1	2	2	1	3	1	3	3	7	3	6	5
■ Detention to Secure Detox facility (72 hours as identified under 71.05)	3	0	3	3	10	5	2	2	0	5	5	5	0	4	2	2	5	2
■ Non-emergent detention petition filed	2	1	4	1	4	4	3	8	0	2	4	1	3	5	4	6	7	11
■ No detention - Unresolved medical issues	4	1	2	5	3	4	1	1	7	7	1	4	8	6	3	4	8	1
■ Did not require MH or CD services	2	3	3	1	4	2	5	2	3	4	1	4	1	6	9	10	12	14
Referred to non-mental health community resources.	7	2	4	5	5	8	4	1	18	12	7	9	8	8	1	11	7	7
Returned to inpatient facility/filed revocation petition.	15	9	7	11	9	19	12	9	11	11	11	13	9	9	13	8	7	0
Referred to voluntary inpatient mental health services.	12	14	12	12	10	13	19	18	15	22	22	31	16	17	14	20	19	18
■ Other	80	66	42	70	59	75	59	61	76	65	60	68	66	74	74	66	82	104
Referred to voluntary outpatient mental health services.	102	76	68	93	91	103	71	87	148	137	109	118	115	84	87	89	99	92
■ Detention (72 hours as identified under the Involuntary Treatment Act, RCW 71.05).	148	131	177	175	183	178	161	170	188	182	189	245	189	187	165	169	176	150

Month of Dispatch

ESTIMATED ALLOCATION OF COMMUNITY BEHAVIORAL HEALTH RENTAL ASSISTANC

TOTAL POPULATION

County	Pop. 4/1/21	Percentage	7/1/21 - 6/30/22
Island	86,350	6.60%	90,182
San Juan	17,500	1.34%	18,277
Skagit	131,800	10.07%	137,649
Snohomish Provider	844,400	64.52%	881,873
Whatcom	228,700	17.47%	238,849
	1,308,750		1,366,830

Skagit & Whatcom

MEDICAID POPULATION

Medicaid	as of 7/1/21	Percentage	7/1/21 - 6/30/22
Island	16,749	4.91%	\$67,158
San Juan	4,338	1.27%	\$17,394
Skagit	40,209	11.80%	\$161,224
Snohomish Provider	211,818	62.14%	\$849,316
Whatcom	67,771	19.88%	\$271,738
	340,885		\$1,366,830

CE FUNDS [CBRA] BASE ON COUNTY PERCENTAGE OF MEDICAID POPULATION

Half year amount

45,091	Admin	205,025	15%
9,138	Operations	273,366	20%
68,825	Rent Assistance	888,439	65%
440,936	Total	1,366,830	
119,425			
683,415			
188,249			

Half year amount

\$33,579 \$8,697 \$80,612 \$424,658 \$135,869 \$683,415

North Sound Behavioral Health Administrative Services Organization September 9th, 2021 Board of Directors Financial Notes

HIGHLIGHTS

- 1. The Budget to Actuals has been updated with budget amendment that was passed last month, this has had the effect of creating some variances since the new programs aren't up and running yet. I noted the lines that are affected by this. The revenues and expenses are running almost equal before we recognize the BHO transfer.
- The Revenue and Expense statement looks good in that we are not overspending our revenue. For the month of August, monthly expenses and revenue have balanced out with a continued slight excess of revenues over expenditures.
- 3. The one thing to note is the decrease in the Medicaid fund balance, this is due to a change in our method for calculating MCO expense for our crisis system and enables us to pull down the MCO revenue that was building up in the fund balance.

NOTES

- 1. We are presenting the financial statements for August 2021 for the Behavioral Health Administrative Services Organization (ASO).
- 2. These monthly statements are prepared for the Board's use only. They provide a snapshot of expenses and revenue for a single calendar month compared with a hypothetical "year to date" projection. However, neither revenues nor expenditures occur on an equal 1/12 amount each month.
- 3. The North Sound BH-ASO adopts "calendar year" budgets, but the allocations from the state are done on a state fiscal year basis [with adjustments every 6 months]. The exceptions are Federal Block Grant Funds which are allocated for the entire fiscal year.
- 4. Revenues and expenses are managed independently within each of the major fund categories: Medicaid, State General Fund, Mental Health Block Grant, Substance Abuse Block Grant, and SAMHSA [a direct grant we receive from the federal government for our rural Medication Assistance Treatment program].
- 5. Within 'State General Funds', allocations are further subdivided between general state funds, and the multiple "Proviso" funds allocated for specific services.

- 6. We have added two new lines at the bottom of the "Revenue and Expense" tab which shows the beginning and ending fund balance within each fund category for the state fiscal year. I also added some additional lines at the bottom to show the Net Income from Operations before the transfer of funds to the BHO.
- 7. The Budget to Actuals statement includes notes on areas where there is a variance between the hypothetical year to date budget and actual revenues and expenditures. I also added additional lines at the bottom to show the transfer of funds separate from the normal operations.

NORTH SOUND BEHAVIORAL HEALTH ADMINISTRATIVE SERVICE ORGANIZATION PRELIMINARY REVENUE and EXPENSE STATEMENT for AUGUST 2021* BUDGET TO ACTUALS

Budget Budget Sudget S				YTD	YTD	,	Variance	
SAMHSA \$ 691,630 461,087 554,176 93,089 Billed heavy SABG 1,650,097 1,100,065 573,338 (526,727) Billed heavy SABG 4,275,187 2,850,125 2,219,002 (631,123) Added new I Added new I Added new I Medicaid (MCO) 5,167,197 3,444,798 3,416,114 (28,684) 4,278,187 Added new I Added new I Added new I Added new I Medicaid (MCO) 5,167,197 3,444,798 3,416,114 (28,684) 4,066 20,879,177 19,511,896 (1,367,282) 4,066 20,879,177 19,511,896 (1,367,282) 4,066 4,066 4,079,806 4,079,806 2,079,907 4,079,806 2,1286 1,109,908 4,079,806 4,079,806 1,109,806 1,109,806 1,109,806 1,109,806 3,138,806 8,071,834 7,813,468 2,583,66 4,074,114 4,074,906 4,074,906 4,074,906 4,074,906 4,074,906 4,074,906 4,074,906 4,074,906 4,074,906 4,074,906 4,074,906 4,074,906 4,074,906 4,074,906 4,074,906 4,074,906 4,074,906 4,074,906 4,074,906	REVENUES		2021	2021	2021	F	avorable	
MHBG SABG 1,650,097 4,275,187 1,100,065 2,850,125 573,338 (526,727) Billed heavy (631,123) Added new I (631,123) Added new I Medicaid (MCO) 1,9534,655 5,167,197 3,344,798 3,416,114 (28,684) Total Intergovernmental Revenues Misc. Revenue *** 0 0 0 21,286 21,286 Interest Revenue 31,318,766 20,879,177 19,511,896 (1,367,282) Misc. Revenue *** 0 0 0 21,286 21,286 Interest Revenue \$ 31,338,766 \$ 20,892,511 \$ 19,535,518 \$ (1,367,282) TOTAL REVENUES \$ 31,338,766 \$ 20,892,511 \$ 19,535,518 \$ (1,356,993) ITA Judicial 2,348,969 1,565,979 1,510,945 55,034 Crisis Services 12,107,751 8,071,834 7,813,468 258,366 MH Crisis Stabilization 1,790,858 1,193,905 1,142,062 51,844 E&T Services 364,560 243,040 178,743 64,297 PACT Services 364,782 243,188 263,907 (20,719) Sept & Oct a HARPS &	Intergovernmental Revenues		Budget	Budget	Actual	(Uı	nfavorable)	
SABG 4,275,187 2,850,125 2,219,002 (631,123) Added new I	SAMHSA	\$	691,630	461,087	554,176		93,089	
State Funds Medicaid (MCO) 19,534,655 Medicaid (MCO) 13,023,103 Medicaid (MCO) 12,749,266 Medicaid (MCO) (273,837) Medicaid (MCO) 43,444,798 Medicaid (MCO) 3,444,798 Medicaid (MCO) 1,451,896 Medicaid (MCO) (1,367,282) Medicaid (MCO) 1,414,114 Medicaid (MCO) 1,414,114 Medicaid (MCO) 1,433,33 Medicaid (MCO) 1,333,33 Medicaid (MCO) 1,333,33 Medicaid (MCO) 1,333,33 Medicaid (MCO) 1,335,33 Medicaid (MCO)	MHBG		1,650,097	1,100,065	573,338		(526,727)	Billed heavy
Medicaid (MCO) 5,167,197 3,444,798 3,416,114 (28,684) Total Intergovernmental Revenues 31,318,766 20,879,177 19,511,896 (1,367,282) Misc. Revenue *** 0 0 21,286 21,286 Interest Revenue 20,000 3,333 2,336 (10,998) TOTAL REVENUES \$31,338,766 \$20,892,511 \$19,535,518 \$(1,356,993) EXPENDITURES Impatient Treatment \$906,376 604,251 \$743,516 (139,265) TTA Judicial 2,348,969 1,565,979 1,510,945 55,034 Crisis Services 12,107,751 8,071,834 7,813,468 258,366 MH Crisis Stabilization 1,790,858 1,193,905 1,142,062 51,844 E&T Services 1,007,474 671,649 728,768 (57,119) Late billings E&T Discharge Planner 143,058 95,372 112,750 (17,378) One month I Jail Services 364,782 243,148 263,907 (20,719) Sept & Oct a </td <td>SABG</td> <td></td> <td>4,275,187</td> <td>2,850,125</td> <td>2,219,002</td> <td></td> <td>(631,123)</td> <td>Added new f</td>	SABG		4,275,187	2,850,125	2,219,002		(631,123)	Added new f
Total Intergovernmental Revenue	State Funds		19,534,655	13,023,103	12,749,266		(273,837)	Added new 1
Misc. Revenue ** (20,000) 13,333 21,286 (10,998) TOTAL REVENUES 20,000 13,333 2,336 (10,998) EXPENDITURES Inpatient Treatment \$ 906,376 (23,48,969) 604,251 (37,516) \$ 743,516 (139,265) ITA Judicial 2,348,969 (23,48,969) 1,565,979 (1,510,945) 55,034 (25,366) Crisis Services 12,107,751 (38,071,834) 7,813,468 (258,366) 258,366 (37,119) MH Crisis Stabilization 1,790,858 (1,93,905) 1,142,062 (25,366) 51,844 (25,366) E&T Services 1,007,474 (671,649) 728,768 (57,119) Late billings E&T Discharge Planner 143,058 (95,372) 112,750 (17,378) One month I Jail Services EAT Services 364,560 (243,040) 178,743 (64,297) C17,378) One month I Jail Services PACT Services 364,782 (243,148) 263,097 (20,719) Sept & Oct a MthBG Expenditures*** HARPS & DOC Housing 1,341,693 (89,462) 465,020 (22,266) 429,442 Added new I MthGrawal Management 747,500 (49,833) 607,493 (10,915) Expenses ru SAMHSA (PDOA-MAT) 416,605 (27,7737) 314,563 (36,826) Provider has Juvenile Drug	Medicaid (MCO)		5,167,197	3,444,798	3,416,114		(28,684)	_
Total Revenue	Total Intergovernmental Revenues		31,318,766	20,879,177	19,511,896		(1,367,282)	
Sample S	Misc. Revenue **		0	0	21,286		21,286	
EXPENDITURES Inpatient Treatment \$ 906,376 604,251 \$ 743,516 (139,265) ITA Judicial 2,348,969 1,565,979 1,510,945 55,034 Crisis Services 12,107,751 8,071,834 7,813,468 258,366 MH Crisis Stabilization 1,790,858 1,193,005 1,142,062 51,844 E&T Services 1,007,474 671,649 728,768 (57,119) Late billings E&T Discharge Planner 143,058 95,372 112,750 (17,378) One month I Jail Services 364,560 243,040 178,743 64,297 PACT Services 364,782 243,188 263,907 (20,719) Sept & Oct a MHBG Expenditures *** 722,031 481,354 228,824 252,530 Added new I DMA County Contracts 581,292 387,528 410,394 (22,866) SABG Expenditures **** 2,360,358 1,573,572 1,126,634 446,938 Added new I DMA County Contracts 581,292 387,528 410,394 (22,866) SABG Expenditures **** 2,360,358 1,573,572 1,126,634 446,938 Added new I SAMHSA (PDOA-MAT) 416,605 277,737 314,563 (36,826) Provider has Juvenile Drug Court 139,800 93,200 90,654 2,546 Other MH Services ***** 1,755,098 1,170,065 1,183,518 (13,452) BHEF went I Other SUD Services 0 0 0 260,129 (260,129) These were Ombuds 179,460 119,640 117,257 2,383 Advisory Board 20,000 13,333 0 13,333 Subtotal - Services 27,297,665 18,198,443 17,298,645 899,799 Excess of Revenues Over (Under) Expenditure. \$ 3,426 Cash Transfer to BHO \$ 5,741,571 - This was a Ca	Interest Revenue		20,000	13,333	2,336		(10,998)	
Inpatient Treatment	TOTAL REVENUES	\$	31,338,766	\$ 20,892,511	\$ 19,535,518	\$	(1,356,993)	
TTA Judicial 2,348,969 1,565,979 1,510,945 55,034 Crisis Services 12,107,751 8,071,834 7,813,468 258,366 MH Crisis Stabilization 1,790,858 1,193,905 1,142,062 51,844 E&T Services 1,007,474 671,649 728,768 (57,119) Late billings E&T Discharge Planner 143,058 95,372 112,750 (17,378) One month I Jail Services 364,560 243,040 178,743 64,297 PACT Services 364,782 243,188 263,907 (20,719) Sept & Oct a MHBG Expenditures **** 722,031 481,354 228,824 252,530 Added new I HARPS & DOC Housing 1,341,693 894,462 465,020 429,442 Added new I DMA County Contracts 581,292 387,528 410,394 (22,866) SABG Expenditures **** 2,360,358 1,573,572 1,126,634 446,938 Added new I Withdrawal Management 747,500 498,333 607,493 (109,159) Expenses ru	EXPENDITURES							
Crisis Services 12,107,751 8,071,834 7,813,468 258,366 MH Crisis Stabilization 1,790,858 1,193,905 1,142,062 51,844 E&T Services 1,007,474 671,649 728,768 (57,119) Late billings E&T Discharge Planner 143,058 95,372 112,750 (17,378) One month I Jail Services 364,560 243,040 178,743 64,297 PACT Services 364,782 243,188 263,907 (20,719) Sept & Oct a MHBG Expenditures **** 722,031 481,354 228,824 252,530 Added new I HARPS & DOC Housing 1,341,693 894,462 465,020 429,442 Added new I DMA County Contracts 581,292 387,528 410,394 (22,866) 243,603,358 1,573,572 1,126,634 446,938 Added new I Withdrawal Management 747,500 498,333 607,493 (109,159) Expenses ru SAMHSA (PDOA-MAT) 416,605 277,737 314,563 (36,826) Prov	Inpatient Treatment	\$	906,376	604,251	\$ 743,516		(139,265)	
MH Crisis Stabilization 1,790,858 1,193,905 1,142,062 51,844 E&T Services 1,007,474 671,649 728,768 (57,119) Late billings E&T Discharge Planner 143,058 95,372 112,750 (17,378) One month I Jail Services 364,560 243,040 178,743 64,297 PACT Services 364,782 243,188 263,907 (20,719) Sept & Oct a MHBG Expenditures *** 722,031 481,354 228,824 252,530 Added new I HARPS & DOC Housing 1,341,693 894,462 465,020 429,442 Added new I DMA County Contracts 581,292 387,528 410,394 (22,866) SABG Expenditures **** 2,360,358 1,573,572 1,126,634 446,938 Added new SWithdrawal Management 747,500 498,333 607,493 (109,159) Expenses ru SAMHSA (PDOA-MAT) 416,605 277,737 314,563 (36,826) Provider has Juvenile Drug Court 139,800 93,200 90,654 2,546 Other MH Services ***** 1,755,098 1,170,065 1,183,518 (13,452) BHEF went 10 Other SUD Services 0 260,129 (260,129) These were Ombuds 179,460 119,640 117,257 2,383 Advisory Board 20,000 13,333 0 13,333 Subtotal - Services 27,297,665 18,198,443 17,298,645 899,799 Administration 4,041,101 2,694,067 2,233,447 460,620 TOTAL EXPENDITURES 31,338,766 \$20,892,511 \$19,532,092 \$1,360,419 Excess of Revenues Over (Under) Expenditure. \$3,426 Cash Transfer to BHO \$5,741,571 - This was a Cash Transfer to BHO	ITA Judicial		2,348,969	1,565,979	1,510,945		55,034	
E&T Services 1,007,474 671,649 728,768 (57,119) Late billings E&T Discharge Planner 143,058 95,372 112,750 (17,378) One month I Jail Services 364,560 243,040 178,743 64,297 PACT Services 364,782 243,188 263,907 (20,719) Sept & Oct a MHBG Expenditures **** 722,031 481,354 228,824 252,530 Added new I HARPS & DOC Housing 1,341,693 894,462 465,020 429,442 Added new I DMA County Contracts 581,292 387,528 410,394 (22,866) SABG Expenditures ***** 2,360,358 1,573,572 1,126,634 446,938 Added new I Withdrawal Management 747,500 498,333 607,493 (109,159) Expenses ru SAMHSA (PDOA-MAT) 416,605 277,737 314,563 (36,826) Provider has Juvenile Drug Court 139,800 93,200 90,654 2,546 Other MH Services ***** 1,755,098 1,170,065 1,183,518 (13,452) BHEF went I Oth	Crisis Services		12,107,751	8,071,834	7,813,468		258,366	
E&T Discharge Planner	MH Crisis Stabilization		1,790,858	1,193,905	1,142,062		51,844	
Jail Services 364,560 243,040 178,743 64,297 PACT Services 364,782 243,188 263,907 (20,719) Sept & Oct a MHBG Expenditures **** 722,031 481,354 228,824 252,530 Added new I HARPS & DOC Housing 1,341,693 894,462 465,020 429,442 Added new I DMA County Contracts 581,292 387,528 410,394 (22,866) SABG Expenditures **** 2,360,358 1,573,572 1,126,634 446,938 Added new I Withdrawal Management 747,500 498,333 607,493 (109,159) Expenses ru SAMHSA (PDOA-MAT) 416,605 277,737 314,563 (36,826) Provider has Juvenile Drug Court 139,800 93,200 90,654 2,546 Other MH Services ***** 1,755,098 1,170,065 1,183,518 (13,452) BHEF went I Other SUD Services 0 0 260,129 (260,129) These were Ombuds 179,460 119,640 <	E&T Services		1,007,474	671,649	728,768		(57,119)	Late billings
PACT Services 364,782 243,188 263,907 (20,719) Sept & Oct a MHBG Expenditures *** 722,031 481,354 228,824 252,530 Added new f HARPS & DOC Housing 1,341,693 894,462 465,020 429,442 Added new f DMA County Contracts 581,292 387,528 410,394 (22,866) SABG Expenditures **** 2,360,358 1,573,572 1,126,634 446,938 Added new f Withdrawal Management 747,500 498,333 607,493 (109,159) Expenses ru SAMHSA (PDOA-MAT) 416,605 277,737 314,563 (36,826) Provider has Juvenile Drug Court 139,800 93,200 90,654 2,546 Other MH Services ***** 1,755,098 1,170,065 1,183,518 (13,452) BHEF went f Other SUD Services 0 0 260,129 (260,129) These were Ombuds 179,460 119,640 117,257 2,383 Advisory Board 20,000 13,333 0 13,333 Subtotal - Services 27,297,665 18,198,443 17,298,645 899,799 Administration 4,041,101 2,694,067 2,233,447 460,620 TOTAL EXPENDITURES 31,338,766 20,892,511 19,532,092 1,360,419	E&T Discharge Planner		143,058	95,372	112,750		(17,378)	One month I
MHBG Expenditures *** 722,031 481,354 228,824 252,530 Added new I HARPS & DOC Housing 1,341,693 894,462 465,020 429,442 Added new I DMA County Contracts 581,292 387,528 410,394 (22,866) SABG Expenditures **** 2,360,358 1,573,572 1,126,634 446,938 Added new I Withdrawal Management 747,500 498,333 607,493 (109,159) Expenses ru SAMHSA (PDOA-MAT) 416,605 277,737 314,563 (36,826) Provider has Juvenile Drug Court 139,800 93,200 90,654 2,546 Other MH Services ***** 1,755,098 1,170,065 1,183,518 (13,452) BHEF went t Other SUD Services 0 0 260,129 (260,129) These were Ombuds 179,460 119,640 117,257 2,383 Advisory Board 20,000 13,333 0 13,333 Subtotal - Services \$ 31,338,766 \$ 20,892,511 \$ 19,532,092	Jail Services		364,560	243,040	178,743		64,297	
HARPS & DOC Housing 1,341,693 894,462 465,020 429,442 Added new I DMA County Contracts 581,292 387,528 410,394 (22,866) SABG Expenditures **** 2,360,358 1,573,572 1,126,634 446,938 Added new S Withdrawal Management 747,500 498,333 607,493 (109,159) Expenses ru SAMHSA (PDOA-MAT) 416,605 277,737 314,563 (36,826) Provider has Juvenile Drug Court 139,800 93,200 90,654 2,546 Other MH Services ***** 1,755,098 1,170,065 1,183,518 (13,452) BHEF went 1 Other SUD Services 0 0 260,129 (260,129) These were Ombuds 179,460 119,640 117,257 2,383 Advisory Board 20,000 13,333 0 13,333 Subtotal - Services 27,297,665 18,198,443 17,298,645 899,799 Administration 4,041,101 2,694,067 2,233,447 460,620 TOT	PACT Services		364,782	243,188	263,907		(20,719)	Sept & Oct a
DMA County Contracts 581,292 387,528 410,394 (22,866) SABG Expenditures **** 2,360,358 1,573,572 1,126,634 446,938 Added new \$ Withdrawal Management 747,500 498,333 607,493 (109,159) Expenses ru SAMHSA (PDOA-MAT) 416,605 277,737 314,563 (36,826) Provider has Juvenile Drug Court 139,800 93,200 90,654 2,546 Other MH Services ****** 1,755,098 1,170,065 1,183,518 (13,452) BHEF went 1 Other SUD Services 0 0 260,129 (260,129) These were Ombuds 179,460 119,640 117,257 2,383 Advisory Board 20,000 13,333 0 13,333 Subtotal - Services 27,297,665 18,198,443 17,298,645 899,799 Administration 4,041,101 2,694,067 2,233,447 460,620 TOTAL EXPENDITURES \$ 31,338,766 \$ 20,892,511 \$ 19,532,092 \$ 1,360,419 Excess of Reven	MHBG Expenditures ***		722,031	481,354	228,824		252,530	Added new !
SABG Expenditures **** 2,360,358 1,573,572 1,126,634 446,938 Added new § Withdrawal Management 747,500 498,333 607,493 (109,159) Expenses ru SAMHSA (PDOA-MAT) 416,605 277,737 314,563 (36,826) Provider has Juvenile Drug Court 139,800 93,200 90,654 2,546 2,546 Other MH Services ***** 1,755,098 1,170,065 1,183,518 (13,452) BHEF went 1 Other SUD Services 0 0 260,129 (260,129) These were Ombuds 179,460 119,640 117,257 2,383 Advisory Board 20,000 13,333 0 13,333 Subtotal - Services 27,297,665 18,198,443 17,298,645 899,799 Administration 4,041,101 2,694,067 2,233,447 460,620 TOTAL EXPENDITURES \$ 31,338,766 \$ 20,892,511 \$ 19,532,092 \$ 1,360,419 Excess of Revenues Over (Under) Expenditure. \$\$ 3,426\$ Cash Transfer to BHO **This was a cannable of the provided in the provided in the pro	HARPS & DOC Housing		1,341,693	894,462	465,020		429,442	Added new [
Withdrawal Management 747,500 498,333 607,493 (109,159) Expenses ru SAMHSA (PDOA-MAT) 416,605 277,737 314,563 (36,826) Provider has Juvenile Drug Court 139,800 93,200 90,654 2,546 Other MH Services ***** 1,755,098 1,170,065 1,183,518 (13,452) BHEF went 1 Other SUD Services 0 0 260,129 (260,129) These were Ombuds 179,460 119,640 117,257 2,383 Advisory Board 20,000 13,333 0 13,333 Subtotal - Services 27,297,665 18,198,443 17,298,645 899,799 Administration 4,041,101 2,694,067 2,233,447 460,620 TOTAL EXPENDITURES \$ 31,338,766 \$ 20,892,511 \$ 19,532,092 \$ 1,360,419 Excess of Revenues Over (Under) Expenditure. \$ 3,426 Cash Transfer to BHO \$ 5,741,571 - This was a care	DMA County Contracts		581,292	387,528	410,394		(22,866)	
SAMHSA (PDOA-MAT) 416,605 277,737 314,563 (36,826) Provider has Juvenile Drug Court 139,800 93,200 90,654 2,546 2,546 Other MH Services ***** 1,755,098 1,170,065 1,183,518 (13,452) BHEF went 1 Other SUD Services 0 0 260,129 (260,129) These were Ombuds 179,460 119,640 117,257 2,383 2,383 Advisory Board 20,000 13,333 0 13,333 Subtotal - Services 27,297,665 18,198,443 17,298,645 899,799 Administration 4,041,101 2,694,067 2,233,447 460,620 460,620 TOTAL EXPENDITURES \$ 31,338,766 \$ 20,892,511 \$ 19,532,092 \$ 1,360,419 Excess of Revenues Over (Under) Expenditure. \$ 3,426 - This was a Canada Cash Transfer to BHO \$ 5,741,571 - This was a Canada Cash Transfer to BHO - This was a Canada Cash Transfer to BHO - This was a Cash Transfer to BHO - Th	SABG Expenditures ****		2,360,358	1,573,572	1,126,634		446,938	Added new \$
Juvenile Drug Court 139,800 93,200 90,654 2,546 Other MH Services ***** 1,755,098 1,170,065 1,183,518 (13,452) BHEF went 1 Other SUD Services 0 0 260,129 (260,129) These were Ombuds 179,460 119,640 117,257 2,383 Advisory Board 20,000 13,333 0 13,333 Subtotal - Services 27,297,665 18,198,443 17,298,645 899,799 Administration 4,041,101 2,694,067 2,233,447 460,620 TOTAL EXPENDITURES \$ 31,338,766 \$ 20,892,511 \$ 19,532,092 \$ 1,360,419 Excess of Revenues Over (Under) Expenditure. \$ 3,426 Cash Transfer to BHO \$ 5,741,571 - This was a Calcal Cash Cash Cash Cash Cash Cash Cash Cash	Withdrawal Management		747,500	498,333	607,493		(109,159)	Expenses ru
Other MH Services ***** 1,755,098 1,170,065 1,183,518 (13,452) BHEF went 1 Other SUD Services 0 0 260,129 (260,129) These were Ombuds 179,460 119,640 117,257 2,383 Advisory Board 20,000 13,333 0 13,333 Subtotal - Services 27,297,665 18,198,443 17,298,645 899,799 Administration 4,041,101 2,694,067 2,233,447 460,620 TOTAL EXPENDITURES \$ 31,338,766 \$ 20,892,511 \$ 19,532,092 \$ 1,360,419 Excess of Revenues Over (Under) Expenditure. \$ 3,426 Cash Transfer to BHO \$ 5,741,571 - This was a Calcal Cash Cash Cash Cash Cash Cash Cash Cash	SAMHSA (PDOA-MAT)		416,605	277,737	314,563		(36,826)	Provider has
Other SUD Services 0 0 260,129 (260,129) These were Ombuds 179,460 119,640 117,257 2,383 Advisory Board 20,000 13,333 0 13,333 Subtotal - Services 27,297,665 18,198,443 17,298,645 899,799 Administration 4,041,101 2,694,067 2,233,447 460,620 TOTAL EXPENDITURES \$ 31,338,766 \$ 20,892,511 \$ 19,532,092 \$ 1,360,419 Excess of Revenues Over (Under) Expenditure. \$ 3,426 Cash Transfer to BHO \$ 5,741,571 - This was a Calcal Cash Transfer to BHO	Juvenile Drug Court		139,800	93,200	90,654		2,546	
Ombuds 179,460 119,640 117,257 2,383 Advisory Board 20,000 13,333 0 13,333 Subtotal - Services 27,297,665 18,198,443 17,298,645 899,799 Administration 4,041,101 2,694,067 2,233,447 460,620 TOTAL EXPENDITURES \$ 31,338,766 \$ 20,892,511 \$ 19,532,092 \$ 1,360,419 Excess of Revenues Over (Under) Expenditure. \$ 3,426 Cash Transfer to BHO \$ 5,741,571 - This was a Calcal Cash Cash Cash Cash Cash Cash Cash Cash	Other MH Services *****		1,755,098	1,170,065	1,183,518		(13,452)	BHEF went 1
Advisory Board 20,000 13,333 0 13,333 Subtotal - Services 27,297,665 18,198,443 17,298,645 899,799 Administration 4,041,101 2,694,067 2,233,447 460,620 TOTAL EXPENDITURES \$ 31,338,766 \$ 20,892,511 \$ 19,532,092 \$ 1,360,419 Excess of Revenues Over (Under) Expenditure. \$ 3,426 Cash Transfer to BHO \$ 5,741,571 - This was a Cash Transfer to BHO	Other SUD Services		0	0	260,129		(260, 129)	These were
Subtotal - Services 27,297,665 18,198,443 17,298,645 899,799 Administration 4,041,101 2,694,067 2,233,447 460,620 TOTAL EXPENDITURES \$ 31,338,766 \$ 20,892,511 \$ 19,532,092 \$ 1,360,419 Excess of Revenues Over (Under) Expenditure. \$ 3,426 Cash Transfer to BHO \$ 5,741,571 - This was a Calcalate to the control of the cont	Ombuds		179,460	119,640	117,257		2,383	
Administration 4,041,101 2,694,067 2,233,447 460,620 \$ 31,338,766 \$ 20,892,511 \$ 19,532,092 \$ 1,360,419 Excess of Revenues Over (Under) Expenditure. \$ 3,426 Cash Transfer to BHO \$ 5,741,571 - This was a Carter of the Company of the	Advisory Board		20,000	13,333	0		13,333	
TOTAL EXPENDITURES \$ 31,338,766 \$ 20,892,511 \$ 19,532,092 \$ 1,360,419 Excess of Revenues Over (Under) Expenditure. \$ 3,426 Cash Transfer to BHO \$ 5,741,571 - This was a Calcalate to	Subtotal - Services		27,297,665	18,198,443	17,298,645		899,799	
Excess of Revenues Over (Under) Expenditure. \$ 3,426 Cash Transfer to BHO \$ 5,741,571 - This was a case.	Administration		4,041,101	2,694,067	2,233,447		460,620	_
Cash Transfer to BHO \$ 5,741,571 - This was a ca	TOTAL EXPENDITURES	\$	31,338,766	\$ 20,892,511	\$ 19,532,092	\$	1,360,419	•
Cash Transfer to BHO \$ 5,741,571 - This was a ca	Excess of Revenues Over (Under) Ex	pendi	ture.		\$ 3,426			
	Cash Transfer to BHO	-					-	This was a ca
	Adjusted Excess of Revenues Over (U	Jnder) Expenditure.					

^{*} THIS IS AN UNAUDITED STATEMENT

NORTH SOUND BEHAVIORAL HEALTH ADMINISTRATIVE SERVICE ORGANIZATION PRELIMINARY REVENUE and EXPENSE STATEMENT for AUGUST 2021*

		YTD		YTD		YTD		YTD		YTD		YTD
REVENUES		2021		2021		2021		2021		2021		2021
Intergovernmental Revenues		Totals	-	Medicaid		State	-	MHBG		SABG	S	AMHSA
SAMHSA		554,176										554,176
MHBG		573,338						573,338				
SABG		2,219,002								2,219,002		
State Funds		12,749,266				12,749,266						
Medicaid (MCO)		3,416,114		3,416,114								
Total Intergovernmental Revenues		19,511,896		3,416,114		12,749,266		573,338		2,219,002		554,176
Misc. Revenue **		21,286				21,286						
Interest Revenue		2,336				2,336						
TOTAL REVENUES	\$	19,535,518	\$	3,416,114	\$	12,772,888	\$	573,338	\$	2,219,002	\$	554,176
EXPENDITURES												
Inpatient Treatment	\$	743,516			\$	743,516						
ITA Judicial		1,510,945				1,510,945						
Crisis Services		7,813,468		3,924,030		2,859,397				1,030,041		
MH Crisis Stabilization		1,142,062				1,142,062						
E&T Services		728,768				521,723		207,045				
E&T Discharge Planner		112,750				112,750						
Jail Services		178,743				178,743						
PACT Services		263,907				263,907						
MHBG Expenditures ***		228,824				,		228,824				
HARPS & DOC Housing		465,020				465,020		,				
DMA County Contracts		410,394				410,394						
SABG Expenditures ****		1,126,634				,				1,126,634		
Withdrawal Management		607,493				607,493				, ,		
SAMHSA (PDOA-MAT)		314,563				,						314,563
Juvenile Drug Court		90,654				90,654						,
Other MH Services *****		1,183,518				1,183,518						
Other SUD Services		260,129				260,129						
Ombuds		117,257		90,263		26,994						
Advisory Board		0		,		0						
Subtotal - Services		17,298,645		4,014,293		10,377,244		435,870		2,156,675		314,563
Administration		2,233,447		518,290		1,674,544						40,614
	Φ.		<u></u>		Φ.		φ.	405.050	Φ.	0.156.555	<i>^</i>	
TOTAL EXPENDITURES	\$	19,532,092	\$	4,532,583	\$	12,051,788	\$	435,870	\$	2,156,675	\$	355,176
Net Income From Operations	\$	3,426	\$	(1,116,469)	\$	721,101	\$	137,468	\$	62,327	\$	199,000
Cash Transfer to BHO	\$	5,741,571			\$	5,741,571						
Net Income after Transfer	\$	(5,738,145)	\$	(1,116,469)	\$	(5,020,470)	\$	137,468	\$	62,327	\$	199,000
Beginning Fund Balance 12/31/20		11,975,972		2,204,756		10,391,082		(127,731)		(248,891)		(243,243)
Ending Fund Balance		6,237,827		1,088,287		5,370,611		9,737		(186,565)		(44,243)
Note: State Fund Balance also include	e Provie		NC 337		mate		ov na	,				

Note: State Fund Balance also includes Proviso Fund Balances which are designated for specific expenditures

^{*} THIS IS AN UNAUDITED STATEMENT

Туре	Date	Num	Name
Bill Pmt -Check	08/06/2021	533950	Cascade Behavioral Hospital LLC
Bill Pmt -Check	08/06/2021	533953	Catholic Community Services
Bill Pmt -Check	08/06/2021	533960	Clallam County
Bill Pmt -Check	08/06/2021	533967	Compass Health
Bill Pmt -Check	08/06/2021	533981	Dimensional Communicaions Inc
Bill Pmt -Check	08/06/2021	533943	Fairfax Hospital
Bill Pmt -Check	08/06/2021	534022	Foster, Katherine
Bill Pmt -Check	08/06/2021	534007	Greater Columbia BH-ASO
Bill Pmt -Check	08/06/2021	534154	Health Care Authority
Bill Pmt -Check	08/06/2021	534013	Island County Human Services
Bill Pmt -Check	08/06/2021	534032	Lake Whatcom Center
Bill Pmt -Check	08/06/2021	534125	Language Exchange, The
Bill Pmt -Check	08/06/2021	534039	Lifeline Connections
Bill Pmt -Check	08/06/2021	534056	Mulitcare Health System
Bill Pmt -Check	08/06/2021	534096	Sea Mar
Bill Pmt -Check	08/06/2021	534074	St Joseph Medical Center, Peace Health
Bill Pmt -Check	08/06/2021	534127	Therapeutic Health Services
Bill Pmt -Check	08/06/2021	534140	US Bank
Bill Pmt -Check	08/06/2021	534152	WA State Dept of L & I
Bill Pmt -Check	08/13/2021	534204	Access
Bill Pmt -Check	08/13/2021	534232	Comcast
Bill Pmt -Check	08/13/2021	534238	Davenport Group Inc
Bill Pmt -Check	08/13/2021	534249	Enduris WA
Bill Pmt -Check	08/13/2021	534250	Firstline Communications (All Phase)
Bill Pmt -Check	08/13/2021		Hand up Project, The
Bill Pmt -Check	08/13/2021	534350	Jones, Val-Reimb
Bill Pmt -Check	08/13/2021	534287	Lifeline Connections
Bill Pmt -Check	08/13/2021	534254	Lippman, Glenn
Bill Pmt -Check	08/13/2021		Marc Boan Consulting
Bill Pmt -Check	08/13/2021	534336	NW Family LLC
Bill Pmt -Check	08/13/2021	534339	Telecare Corporation
Bill Pmt -Check	08/13/2021		Therapeutic Health Services
Bill Pmt -Check	08/13/2021	534357	Wave Business
Bill Pmt -Check	08/20/2021	534375	AT&T
Bill Pmt -Check	08/20/2021	534388	Buri Funston Mumford Furlong
Bill Pmt -Check	08/20/2021	534410	Davenport Group Inc
Bill Pmt -Check	08/20/2021	534433	Federal Express
Bill Pmt -Check	08/20/2021		Frontline Cleaning Services LLC
Bill Pmt -Check	08/20/2021		Lake Whatcom Center
Bill Pmt -Check	08/20/2021		Lifeline Connections
Bill Pmt -Check	08/20/2021	534486	MCD E&T

Bill Pmt -Check	08/20/2021	534520	Pioneer Center
Bill Pmt -Check	08/20/2021	534536	Richoh USA - 31001
Bill Pmt -Check	08/20/2021	534390	Robinson, Caileigh
Bill Pmt -Check	08/20/2021	534478	Rose, Lucy
Bill Pmt -Check	08/20/2021	534553	Skagit County Clerk
Bill Pmt -Check	08/20/2021	534571	Swedish Edmonds
Bill Pmt -Check	08/20/2021	534576	Telecare Corporation
Bill Pmt -Check	08/20/2021	534579	Thurston Mason-BHO
Bill Pmt -Check	08/20/2021	534595	Verizon
Bill Pmt -Check	08/31/2021	IGT	Skagit County Auditor

Amount

-24.80 -26,993.07 -360.00 -58,300.00 -345.67 -64,270.38 -465.00 -1,875.18 -32,000.00 -29,632.03 -5,686.00 -26.25 -39,070.74 -20,208.98 -165.00 -238.08 -4,072.52 -1,177.89 -52.50 -888.22 -347.34 -3,043.60 -42,461.00 -3,505.75 -50,000.00 -183.00 -41,104.65 -2,143.75 -5,500.00 -10,633.00 -532.57 -2,360.62 -601.20 -81.48 -297.00 -15,478.88 -17.80 -650.00 -3,916.00 -311.32

-5,280.88

-168,248.13
-484.52
-120.00
-240.00
-124,239.17
-68,583.20
-12,243.00
-6,730.00
-2,672.70
-3,500.00
-861,362.87
-861,362.87
-861,362.87